

Examination Delivery Guidance

Guidance for centres on examination administration, invigilation and the return of exam materials for dated examinations. Updated February 2024

Introduction

Purpose of these requirements

They are designed to ensure that:

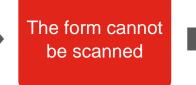
- exams are completed under JCQ/C&G requirements
- we can authenticate candidates' work
- we prevent malpractice

If these requirements are not adhered to, it could mean that:

- candidate scripts are not marked
- · results are incorrect or cannot be issued on time

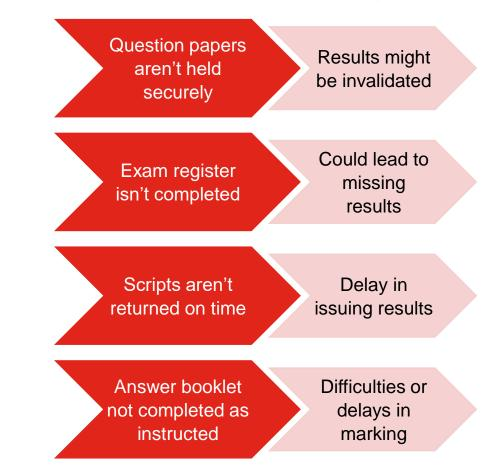
For example:

The use of the wrong colour pen on a form



There is a potential delay to processing results

Potential consequences of not meeting requirements



Before we start: JCQ e-Newsletters

Every month, JCQ publishes an e-Newsletter to subscribers, keeping them informed of key JCQ news and updates communicated on behalf of the exam boards.

Subscribing to these e-Newsletters is a great way to find out about the publication of JCQ documents that exam centres require for the administration of examinations and assessment and any changes made to awarding methods.

https://www.jcq.org.uk/

JCQ cre Joint Council for Qualifications cre							
ABOUT JCQ	EXAMS OFFICE	EXAMINATION RESULTS	SUPPORT FOR EXAMS OFFICERS				
	EXAMS OFFICE	EXAM ROOM POSTERS	NON-EXAMINATION ASSESSMENTS				
	ACCESS ARRANGEMENTS,	ENTRIES	ONLINE FORMS				
	REASONABLE ADJUSTMENTS AND SPECIAL CONSIDERATION	E-NEWSLETTERS	OTHER DOCUMENTS				
	APPEALS	'ICE' - INSTRUCTIONS FOR CONDUCTING EXAMINATIONS	PAST PAPERS				
	CAP (CENTRE ADMIN PORTAL)		POST-RESULTS SERVICES				
	COURSEWORK	DOCUMENTS	PRIVATE CANDIDATES				
	GENERAL REGULATIONS	KEY DATES AND TIMETABLES	RESULTS AND CERTIFICATION				
	BECOMING AN EXAMINER	MALPRACTICE	VOCATIONAL TECHNICAL QUALIFICATIONS (VTQS)				
	BECOMING AN EXAMINER MARCH 2023	BLOGS					

	email in your browser
ICQ	
C1C	
Inint (Council for
	fications
Quain	
ICO Undata	21 September 2023
JCQ Update	21 September 2025
	21 September 2023
	21 00000000 2020
available	
The JCQ Suspected Malpractice: 2023/24 is now available.	Policies and Procedures booklet for
2023/24 is now available. Heads of centre and centre staff inv assessments should make sure the	olved in the delivery or administration of y are familiar with this guidance. how to identify and report it are vital to
2023/24 is now available. Heads of centre and centre staff inv assessments should make sure the Understanding what malpractice is, ensuring the smooth running of ass Increased focus on meeting dead This year, you'll see there is an increased awarding body deadlines. Not meet	rolved in the delivery or administration of y are familiar with this guidance. how to identify and report it are vital to essments.

Before we start: JCQ guidance for centres



Guidance for centres on cyber security

In November 2023 the JCQ released some guidance for centres on cyber security. This guidance includes some really important information on account management and cyber security best practice.

Guidance-for-centres-on-cyber-security_23_FINAL.pdf (jcq.org.uk)

Guidance for centres on AI Use in Assessments

In February 2024 the JCQ have updated their guidance for centres on AI use in Assessments: protecting the integrity of qualifications.

Please share this with the relevant SLT lead in your centre as this guidance is for Teachers/assessors.





Al Use in Assessments: Protecting the Integrity of Qualifications

Guidance for Teachers & Assessors

Published on: 26 April 2023 Revision one: 2 February 2024

Contents



Preparing for the exam



During the exam: Invigilation Certificates and exam stationery



After the exam: returning scripts

Keeping question papers and other examination materials secure

Upon receipt of question papers and any other examination materials, it is the centres responsibility to ensure these are signed for at the initial point of delivery. The JCQ have produced a Materials Receipt Log for centres to use or adapt which is available on their website. From then on, materials must be transported immediately to the centres secure storage. Centres must be able to demonstrate the secure movement and secure storage of question papers and confidential materials.

On receipt of any exam materials from City & Guilds it is important to check the content provided against the accompanying delivery note.

For Multiple-Choice exams, it is essential that an additional check is carried out to ensure that the '**exam date**' and '**centre number**' printed on the Invigilation Certificate for the Multiple-Choice exam (MC) and Multiple-Choice answer sheets (MA) match.

Any discrepancies / mismatches must be reported immediately using the contact details provided below:

01924 930 800 customersupport@cityandguilds.com Lines are open: Monday to Friday 08.00 to 18.00 GMT



Non-receipt of examination materials

If you have not received the materials you were expecting (i.e., the materials for which you have received an order confirmation), please report this immediately using the contact details above.

The sealed examination bags **must** be stored securely until the day of the exam.

Conducting Exams: Overview

It is paramount that examinations are conducted in accordance with the regulations documented within the Joint Council for Qualifications Instructions for Conducting Examinations (JCQ ICE). These instructions must be followed by all centre staff involved in examination administration, This includes:

- heads of centre
- SLT members
- exams officers/teams
- invigilators
- communication professionals, language modifiers, practical assistants, prompters, readers and scribes.

This document can be found at:

https://www.jcq.org.uk/exams-office/ice---instructions-for-conductingexaminations/_____

Centres must ensure the correct invigilation processes are adhered to and must immediately alert City & Guilds to any suspected malpractice within examinations.

Please refer to our guidance <u>Managing cases of suspected malpractice in</u> <u>examinations and assessments</u>.



Conducting Exams: Rules & Regulations

Dated, timetabled examinations

C&G Technical and T level examinations are set, dated, timetabled exams which must be conducted at the date and time which appears on the exam timetable and exam paper. They will either be in the format of an exam paper, or an evolve, online examination.

Despite the method of assessment, it is vital the usual JCQ regulations are adhered to, such as:

- Maintaining the security of the examination by ensuring the examinations start at the awarding bodies published start times of 9.00am for morning examinations, and 1.30pm for afternoon examinations. The JCQ allow centres in the UK to vary their start times by 30 minutes earlier or later than the published start time without the need to complete any paperwork.
- Where this policy is followed, to avoid any possible breach of security, late arrival candidates or early departing candidates must be supervised as if the awarding bodies published start times had been in place.
- Candidates who have taken an examination earlier than the awarding bodies published starting time must be kept under centre supervision (which the centre must arrange) until one hour after the published starting time for that examination. Centres must ensure question papers used by those candidates are kept in the centres secure storage facility until one hour after the awarding body's published start time for that examination.
- Candidates who take an examination later than the awarding body's published starting time must be kept under centre supervision from 30 minutes after the published start time for that examination until they begin it.

Conducting Exams: Late arrivals

- A candidate who arrives after the start of the examination may still be allowed to sit the examination, this is solely at the discretion of the centre.
- A candidate who arrives late and is permitted by the centre to sit the examination, must be allowed the full time for the examination.
- A candidate will be considered very late if they arrive for the examination more than one hour after the awarding body's published starting time for an examination (i.e after 10.00am for morning examinations and after 2.30pm for afternoon examinations).
- Where a candidate arrives very late for an examination, centres must send the script to C&G in the normal way and submit form JCQ/VLA-Report on candidate admitted very late to examination room online using the Centre Admin Portal within seven days of the examination taking place.



All centre staff involved in the preparation/delivery of exams, including exams staff and Invigilators must also ensure that the administrative processes around examinations are supported effectively.


- Candidates must use a pen with **black** or **blue** ink only.
- The pre-printed barcodes on the front page of the examination paper must not be defaced as this may result in the paper being voided.
- Question papers for absent candidates **must not** be given to any other candidate unless discussed as part of an emergency QP process.
- Invigilators must ensure that the correct examination paper is given out to the right candidate.
- Candidates must write their responses on the answer booklet (for written exams) or for Multiple-Choice exams, on the answer sheet only. Any answers written on the source documents / question papers will not be marked.



Before the exam starts:

Place the candidate barcode labels onto the front of the answer booklets.

Stick the label carefully within the border of the candidate space on the front of the answer booklet as outlined in the image below:



- Answer booklets are scanned when they are received back at City & Guilds, so it is very important that the barcode is attached correctly onto the answer booklet. Please be aware that if the label is incorrect, applied in the wrong area, or if it is not straight, this will cause an error once scanned and this can delay the marking process.
- Hand out the scripts to the specified candidate named on the question papers. For Multiple-Choice examinations, the candidates' details will be pre-printed on the answer booklet (MA).
- Please take care to ensure that the correct candidate is using the correct matching answer booklet.
- DO NOT photocopy any packet labels or candidate labels.
- DO NOT put a label on an unused question paper.
- DO NOT return unused question papers or scripts for candidates who were absent: these must be securely destroyed

12

Guide

Examination Delivery

2: During the exam: Invigilation, certificates and exam stationery

City8 Guilds

Invigilation certificates and exam stationery



Candidate attendance indicator:

The Invigilation Certificate (IC) or Multiple-Choice Invigilation Certificate (MC) is the exam attendance register. An indicator within the columns of "**Present**" or "**Absent**" is essential for each candidate listed.

For any candidate marked as "**Present**" there must be an accompanying Multiple-Choice answer sheet (MA) or completed question paper (script).



Invigilator's signature:

All Invigilation Certificates (ICs) must be signed by the invigilator.



Pre-printed data:

Centres must not make any manual amendments or annotations on the pre-printed data on the Invigilation Certificates (IC/MC).

Any discrepancies between the materials you have expected and those you have received must be reported immediately to City & Guilds customer services team. Contact details can be found in section 1.

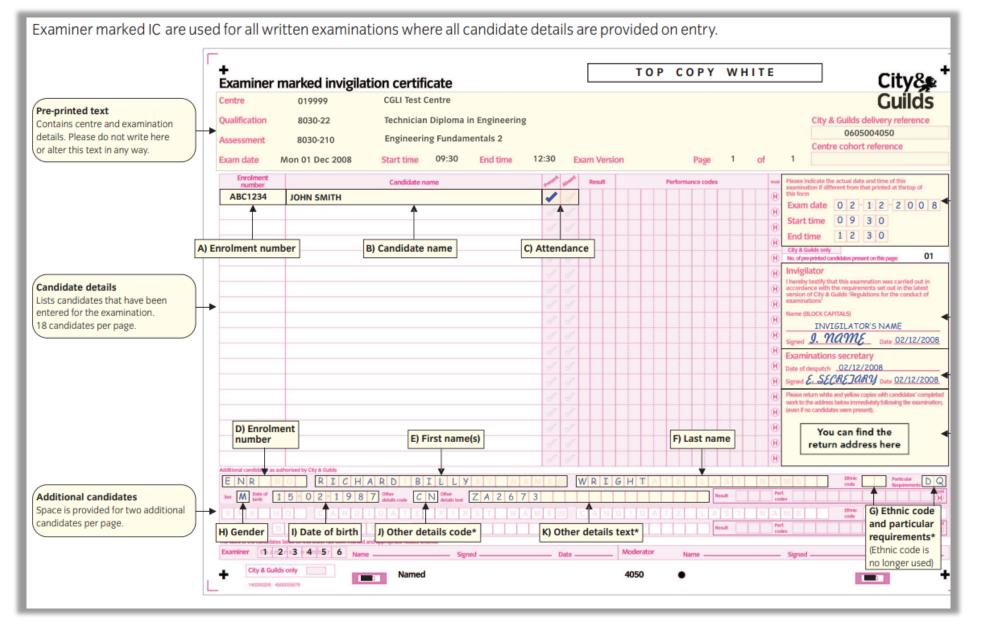


Completion of forms:

All forms must be completed in block capitals using **black** or **blue** ink; all data provided must be kept within the boxes on the Invigilation Certificates.

For reference, please see examples on the following pages.

Example 1 – Invigilation Certificate (IC) for a written paper




15

Checklist for completing your Invigilation Certificate



Please remember to:

- Make sure the Invigilation Certificate is signed and dated by the invigilator
- Make sure only the pre-printed stationery which we provided, has been used
- Make sure the Invigilation Certificate (IC) is accurately completed, ensuring that the "present" / "absent" checklist has been completed by clearly marking the appropriate box. Ensure each candidate line has a "present" / "absent" mark indicated by a tick:







Please avoid:

- Crossing out any of the pre-printed details on the Invigilation Certificate (IC/MC), as this will cause delays in processing the exam material.
- Using a red pen when completing the IC.
- Substituting candidates under any circumstances (i.e., crossing out an absent candidate and writing in the name of another candidate).
- Photocopying Multiple-Choice answer booklets (MAs). The only time this is acceptable is when this has been previously discussed with City & Guilds as part of an emergency question paper process (please see page 19 of this guide).

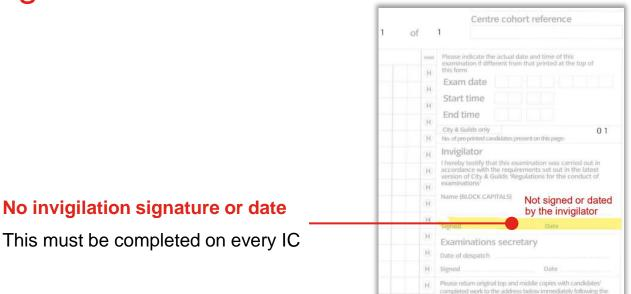
Examples of errors on an Invigilation Certificate

8202-531	Level 3 Ele	ctrical Inst	tallation - The	ory exam	(1)
on 17 OCT 2022 5 and BLACK or BLUE ink only		09:30	End time	12:00	Exam Version
	Candidate n	ame		Transfer	I rest
					V
					\checkmark
				1	1
	-				\checkmark
				1	,
·····	-				/
Never Deres				/	
Territoren Same					1
					\checkmark
				\checkmark	
Marile Service					/
Currier till				•	
Further Handle					\checkmark
Toyyib Hostain				V	

No confirmation of candidate attendance

No tick to confirm if this candidate was "present" or "absent".

This will delay processing of these exam scripts.



Anomalies in confirming candidate attendance

examination, (even if no candidates were present)

An extra tick has been provided here, but with no candidate name. This will need to be queried with the centre

348	Antipeting and a state of the s	V
155		V
472	Sizen® Thela Waldren	
7973	Choraz Voucol	V

FIF

What not to do: inaccuracies on the Invigilation Certificate

The Invigilation Certificate (IC) is the exam attendance register.

- If this is not completed with accuracy, City & Guilds cannot determine if the candidate was present or if the script is missing.
- This will require City & Guilds needing to contact the centre who will need to go back through their paperwork to confirm a candidate's attendance or absence.
- This will cause a delay to marking and the release of results for all candidates.

Multiple choice invigilat Centre Qualification 8202-20 Assessment 8202-520 Exam date Wed 29 MAR 2023	Level 2 Level 2	TOP COPY WHITE City & City & Guilds	
Envolument maniber	Cendidate name	Image: direct of the schuld date and three of the scentration of the sce	This centre has not ticked to indicate whether several of their candidates were present or absent. Errors were also made on other candidate rows and the invigilator had to correct the location of the ticks. These will not be picked up by our scanning systems and will require manual intervention.



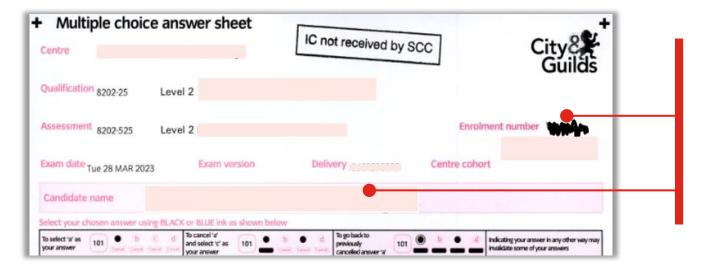
Examination Delivery Guide

What not to do: repurpose an answer sheet for the use of another candidate

Multiple-Choice answer sheets (MA) are pre-populated with individual candidate details as per the bookings made by a centre. If a candidate is absent, it is very important that you **do not** utilise their MA for a different candidate.

If you do not have an MA for any of your candidates, do not photocopy the existing MAs or utilise spare MAs. This will lead to:

- The release of a result against the wrong candidate (the candidate whose data is pre-printed on the MA will receive the result, not the candidate that was
 manually added). It could also mean that the result is not released at all, as the photocopied MA does not contain the relevant key information needed for City &
 Guilds to proceed with marking (such as learner enrolment numbers).
- A delay to results being released for the affected candidates and your entire cohort. Corrections can only be made if / when we pick up the errors.



This centre has crossed out the enrolment number of the original candidate and entered the details of a new candidate. [*Note that we must anonymise this information and is therefore not fully visible*]

This answer sheet for the 'additional' candidate will not be scanned into the marking system.

If the MA does successfully scan, their result will likely be released against the original candidate.



Please contact our Customer Services team (see section 1 of this document) if you believe you have not received the examination material you were expecting.



Examination Delivery Guide

What not to do: candidates not following instructions on Multiple-Choice answer sheets

The Multiple-Choice answer sheets (MA) must be completed by filling the circle with black or blue ink – instructions are provided on the sheet for each candidate:

Select your cl	nosen	answ	/er us	ing B	LACK	or BLUE ink as	show	n bel	w								
To select 'a' as your answer	101	• Cancel	b	C) Circel	Canada .	To cancel 'a' and select 'c' as your answer	101	÷	b Cancer	• Careed	d General	To go back to previously cancelled answer 'a'	101	b	<u>.</u>	d	Indicating your answer in any other way may invalidate some of your answers

If this is not done correctly, this will result in the answer sheets failing to be scanned correctly and will require manual processing upon return. This will lead to a delay in marking and release of results.

Multiple choice answer sheet		+ Multiple choice answer sheet	
entre	City8	Contre	City 8
userification		Qualification	Guilds
sessment	Enrolment number	Assessment	Enrolment number
m date Wed 29 MAR 2023 Exam version Delivery	Centre cohort	Exam date Wed 29 MAR 2023 Exam version Delivery	Centre cohort
udidate name		Candidate name	
ct your chosen answer using BLACK or BLDE ink as shown below		Select your chosen answer using BLACK or BLUE ink as shown below	
select 's' as 101	B Compared and the sense of your answers	To relate to your and advect to a tool to the pressure of the	Alto Ay 101 🖲 📱 🖬 Industry your answer in any other way may imalidies some of your amovers
	A 5 5 6 A 81 A 5 6 A	1 * / * * 2 * * / * 41 * * /	8
* * < 0 22 * * < 0 42 0 * < 42	A b C d B A b C d	2 * b f 22 * b 1 42 * b /	
* * ⁽⁾ = 2 ⁽⁾ * * * 4 * * ⁽⁾ = 43	A la C d an la C d	a first face face face for first face for first face for first face	d c h c d m h h c
O + c + 21 O + c + 41 + O c + 64		bed then been been there there been the been the been been been been been been been be	
	And four land land land four four	There have been the there have been been been the the set have been	tool 1 tool look look look 1 tool look look look look
	Tend land (and land ()) and land land land	5 4 5 5 8 25 1 5 1 5 5 5 5 5 5 5 5 5 5 5 5 5 5 5	
fore the tree test in the test test in the first test test in the	fand find (not list beet land fand have	6 4 5 5 26 26 5 5 1 46 5 5 5	
	tent time tent tent (1) tent time tent tent	7 2 2 4 0 4	a a b c d a b c d
) 🚱 b C d 28 A 5 C 😡 48 A 6 C 🖉 48	A D E G B B B D E G C	8 1 3 5 5 1 23 3 5 5 C 1 43 5 5 5 5	▲ A A A A A A A A A A A A A A A A A A A
	A B C d D A C d	· · · / · · · · · · · · · · · · · · · ·	
() + c + so + () c + so + + c () 70	* 5 C # 10 * 5 C #	The first that the first the first test that the first test	
	The contract of the contract o	Control Sand Sand Sand Control Sand Sand Sand Sand Control Control Sand	tere
ters ters ters ters	per test test test 1 **) new test test test	11 1 1 1 31 1 1 1 1 31 1 1 1 3	71 91 91 91 91

Candidates have put rings or lines around answers rather than filling the circle as instructed on the MA.

Invigilators must make exam instructions clear to candidates to avoid such errors.



What not to do: Multiple-Choice answers written within question booklets:

The Multiple-Choice answer sheets (MA) must **only** be used to answer questions. The examination invigilator MUST ensure candidates use the MA and **do not** enter answers into the question paper, otherwise:

- This will result in the MA appearing to be blank. City & Guilds will then contact the centre who will need to go back through their paperwork to confirm the candidate's attendance or absence. It is entirely dependent on City & Guilds noticing the error upon receipt, which can easily be missed.
- This could result in the candidate answers being lost as the Multiple-Choice question books are shredded upon receipt.
- This will cause a delay or lack of results being released for the affected candidates.



What not to do: Affix the candidate barcode label in the wrong place:

Candidate barcode labels must be affixed to onto the front of the answer booklets within the designated space (as previously indicated on slide 8). If this is not correctly placed, this will lead to:

- · Delays in the exam being scanned into our system.
- · Delays to marking.
- · Delays to results being released for the affected candidates and the entire cohort.



This candidate barcode label has been affixed to the wrong area of the script.

It should have been placed in the correctly designated space.

This will result in a delay when scanning into our systems and therefore a delay to marking.

3: After the exam: returning scripts

City Guilds

Returning your scripts to City & Guilds



Important:

It is the centre's responsibility to ensure that all details required on examination documents are completed in full and that the information provided is correct. Incomplete or inaccurate data, or incorrectly completed forms, will inevitably cause a delay in processing and may affect the issue of results. Please ensure examination scripts and other material are kept secure at all stages of the examination process.

- Once the exam has finished, please ensure all Present candidates' exam scripts / and their Invigilation Certificates (IC) or Present candidates Multiple-choice Answer Sheets (Mas) and their Multiple-choice Invigilation Certificates MC) are packaged together and placed inside the grey City & Guilds plastic envelope. Do not mix IC and scripts from different assessments.
- The **correct UK return label** must be placed in the centre of the grey plastic envelope. Please ONLY return the grey envelope to the address provided and nowhere else.
- The grey plastic envelope **must be sealed**.
- The centre number, assessment number and number of scripts (of present candidates only) must be clearly written in the box on the top left. Please <u>do not return</u> any unused / absent candidate question papers, answer booklets or source books you must destroy these securely.



Please note: there is no pre-paid postage label supplied: it is the responsibility of the centre to pay and track delivery via a courier.

Returning your scripts to City & Guilds



Enter details onto the envelope

Write your centre number, assessment number, and number of candidate scripts you have enclosed within the grey plastic envelope

Affix the return label / sticker

Use the correct pre-printed return label and stick it in the space, in the centre of the grey plastic envelope.

Important

All completed exam scripts must be returned to City & Guilds on the same day, after candidates have sat the examination.

Any centres whose scripts have not been received by City & Guilds after 5 working days (unless already discussed) will be subject to compliance review.



What not to do: return the examination material late

All completed exam scripts must be returned to City & Guilds on the same day, after candidates have sat the examination.

Below are examples of poor exam administration that have caused significant delays to marking and results release which have been observed during the 2023 Spring series of exams.

Returning scripts to the incorrect address

The return addresses are on labels provided with the grey return bags. Addresses can also be found on the ICs. Please ensure your post room sends exam materials back to the correct address. If you do not have a return label you can manually add the address. You will find these on slide 25 of this guide. If scripts are returned to the incorrect address, this will lead to:

- Late marking of the scripts, and therefore a delay to the release of results for your centre.
- Additional fees for postage which will be charged back to your centre.

Not sending scripts via tracked delivery

All examination material must be returned via courier with tracking. City & Guilds do not supply pre-paid postage labels: it is the responsibility of the centre to pay and track delivery via a courier.

- It is more likely for your examination material to be lost in transit when not tracked, and with no paper trail to locate them.
- If there is a tracking reference number, there is more likelihood of locating any lost scripts and this ensures the courier bears responsibility for finding the material.
- City & Guilds cannot confirm receipt of exam material if it is not sent via tracked courier.
- If the examination material goes missing in transit, the impact will be a delay to marking and release of results.

Not returning exam materials in time

Please remember that any centre whose scripts have not been received within 5 working days will be contacted by City & Guilds and will be subject to compliance review. This could result in an exam audit being arranged.

This will also impact leaners as marking will be delayed and there will likely be a delay to the release of results for your centre.

What not to do: returning scripts blank

For Dated Entry examinations, centres must not return unused question papers or scripts to City & Guilds for candidates who were absent. These should be securely destroyed within the centre. [*Please be aware that this is different to the on-demand process for Functional Skills*].

If blank scripts are received, this will lead to:

- City & Guilds needing to contact the centre who will be asked to go back through their paperwork to confirm the candidate's attendance or absence, particularly if the Invigilation Certificate does not match what was returned.
- The script possibly being processed and the candidate getting a zero mark instead of being marked "absent". This will affect the number of resit attempts the candidate has available and will potentially impact a centre's ability to make bookings for the next series.
- A delay to the release of results.

VER90B 4748-214 Level 2 Functional Skills English – Writing	 895911316VERB English for Business Communications Level 3 	City& Guilds
1 hour 20 minutes	(plus 15 minu	d: 2 hours 30 minutes utes' reading time during iting will be allowed)
Candidate name (first, last) First Last Candidate enrolment number Date of birth (DDMMYYYY) Gender (M/F)	Candidate name (first, last) First Last Candidate enrolment number Date of birth (DDMMYYYY)	Gender (M/F)
Assessment date (DDMMYYYY) Centre number Candidate signature and declaration*	Assessment date (DDMMYYYY) Centre number	Candidate signature and declaration*

In this example, the centre has returned *blank scripts* but with barcodes affixed.

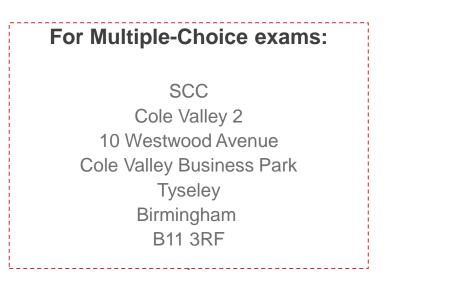
These will be automatically scanned in for marking but will require followup from City & Guilds, which will cause a delay to marking and the release of results.

Examination materials return addresses

Please only return your examination stationery and material by using the pre-printed address on return labels.

The addresses are provided below for your reference.

The return address can also be found on the bottom right of the Invigilation Certificate.



For written exams:

Storetec Services Ltd C/O: City & Guilds Unit 4, Sidings Business Park Freightliner Road Hull HU3 4XA



Please do not return exam stationery to any other address. If you are unsure, contact Customer Services via the details in section 1 of this document.

Resources

Resources: Exams Hub

Guidance and material for Exams Offices can be found on our website here:



ABOUT


OUR OFFER QUALIFICATIONS APPRENTI

CENTRE DEVELOPMENT

EXAMS

			SEARCH	EVERYTHING	FIND COURSE / C	UALIFICATION	FIND CENTRE
			Search th	ne site: Ente	er search term		SEARCH
CESHIPS TEC	HNICALS	T LEVELS	RECOGNITION	QUALIFICAT	ION DELIVERY	INTERNATIO	NAL
SUPPORT HUB	ADULT S	KILLS FUNE	DING FOR TRAININ	G OFFER O	UR QUALIFICATI	ONS	

Exams Support



Home > Qualification delivery > Exams support hub

~
~
~
~
~
~

You'll find all the essential information you will need at every stage of the exam and assessment cycle, from key dates and registering learners to conducting exams, returning papers and results support.

There are also links to further resources for exams officers from our regulators.

Q&A