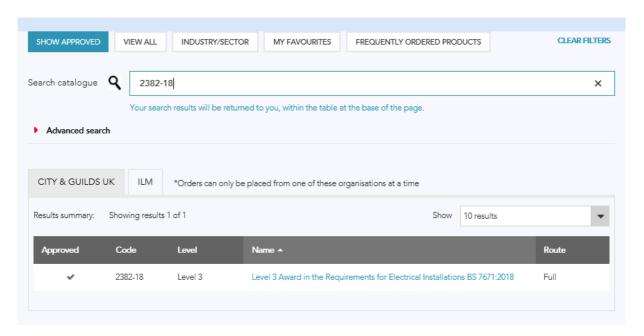


A City & Guilds Group Collaboration

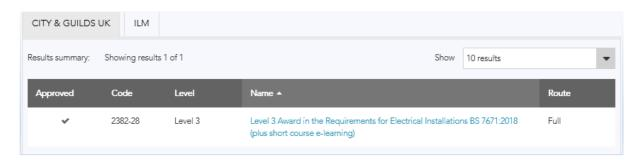
18TH Edition IET Wiring Regulations – Digital Credentials

Customer quick booking guide for the Walled Garden and adding learner email addresses

- 1. Login to Walled garden
- 2. Click on Show Approved
- 3. Enter qualification number 2382-18



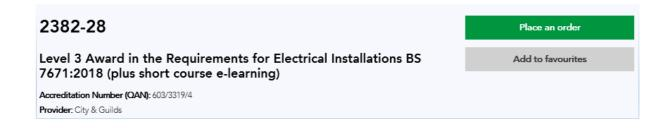
4. Click on the qualification title for 2382-18.



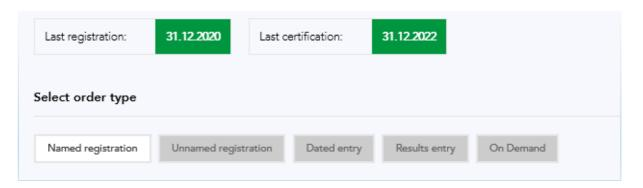


A City & Guilds Group Collaboration

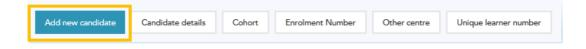
5. Click on Place an order for 2382-18.



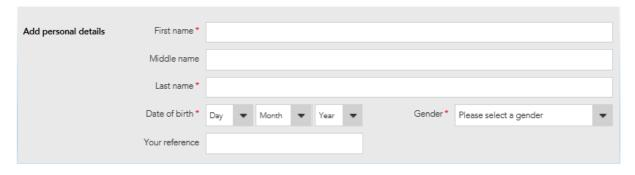
6. Click on Named registrations.



7. Click on Add new candidate.



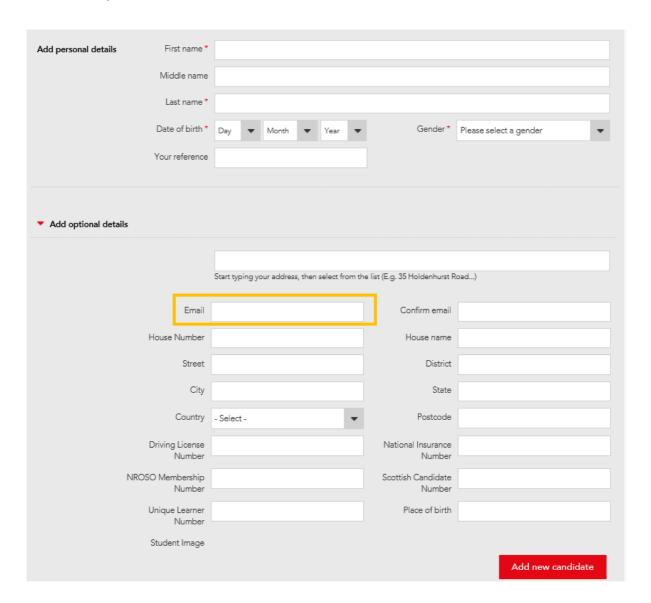
8. Complete the candidate's mandatory details.





A City & Guilds Group Collaboration

9. Select Add optional details to add the candidates email.



10. Repeat this process when adding all new candidates to ensure candidates are eligible to receive their digital credential upon completion of 2382-18.