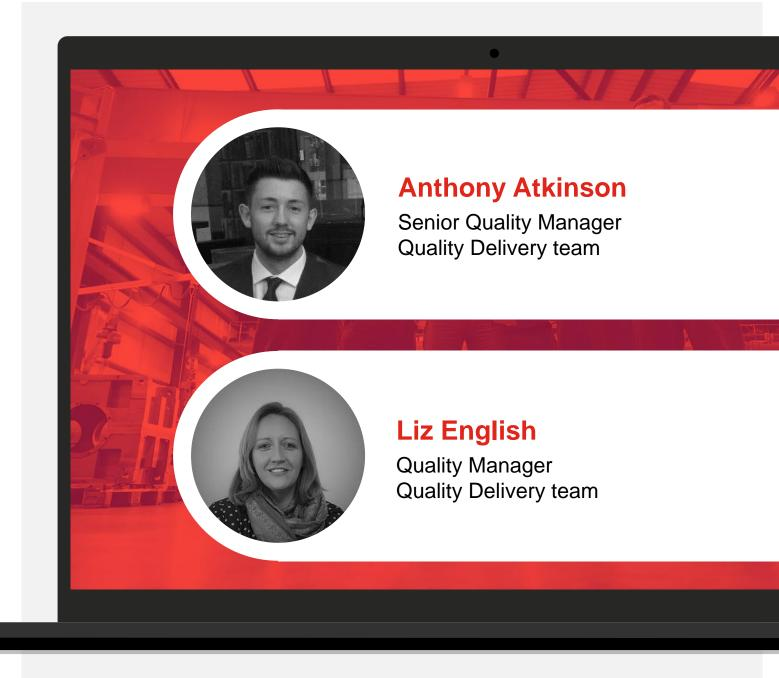


Hosts



Agenda



- Approval process, timelines, criteria
- Contact details for teams, technical advisors
- Resources and support in place for providers
- Qualification structure / build



- Industry specific content or Q&A
- How to deliver the TQs
- Resources and requirements
- Detail of Core / OS assessment content
- · Industry placement

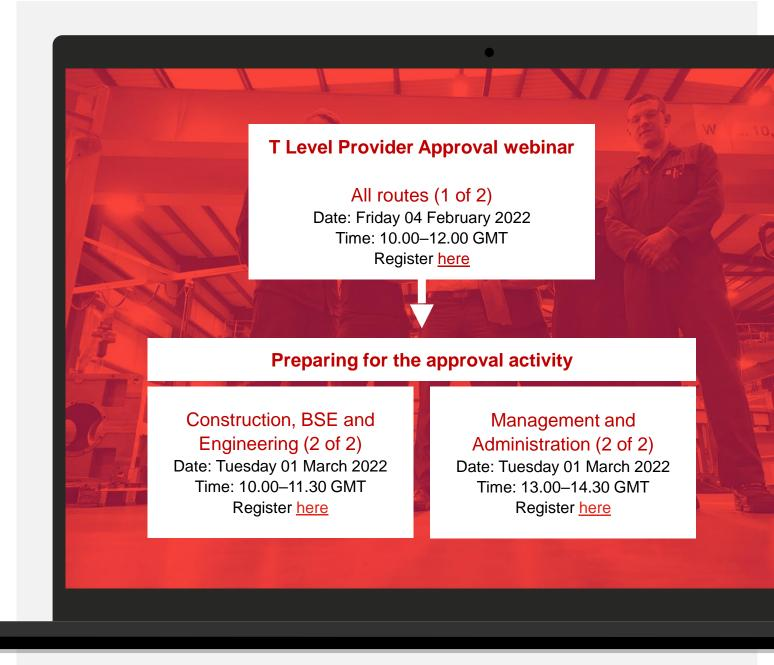
Agenda **Background information** Resources on our website The City & Guilds team Approval timeline Technical Qualification Associates (TQAs) Routes to approval Completing your application Next steps

Reminder

Just to remind you, there are two approval webinars.

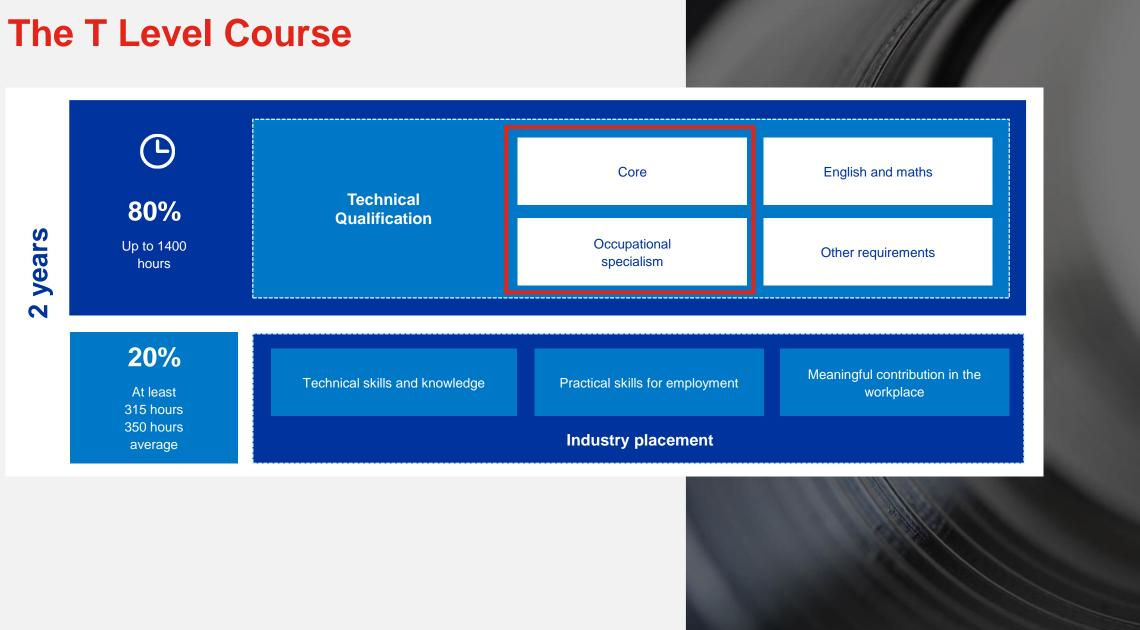
This first one looks at the general approach, timeline, what forms to fill in etc.

There is then a follow-up webinar which will support further on preparing for your provider and/or qualification approval activity and show you how to use the evidence submission service.









Route: Construction

PATHWAY - Building Service Engineering for Construction 8710-30 **Occupational Specialisms Electrical and Protection Gas Engineering Electrotechnical Electronic Systems Engineering Engineering** Equipment **Engineering** 8710-32 8710-34 8710-37 8710-33 Refrigeration Heating Plumbing and **Engineering and Engineering and** Heating Air Con

Ventilation

8710-35

Engineering

8710-36

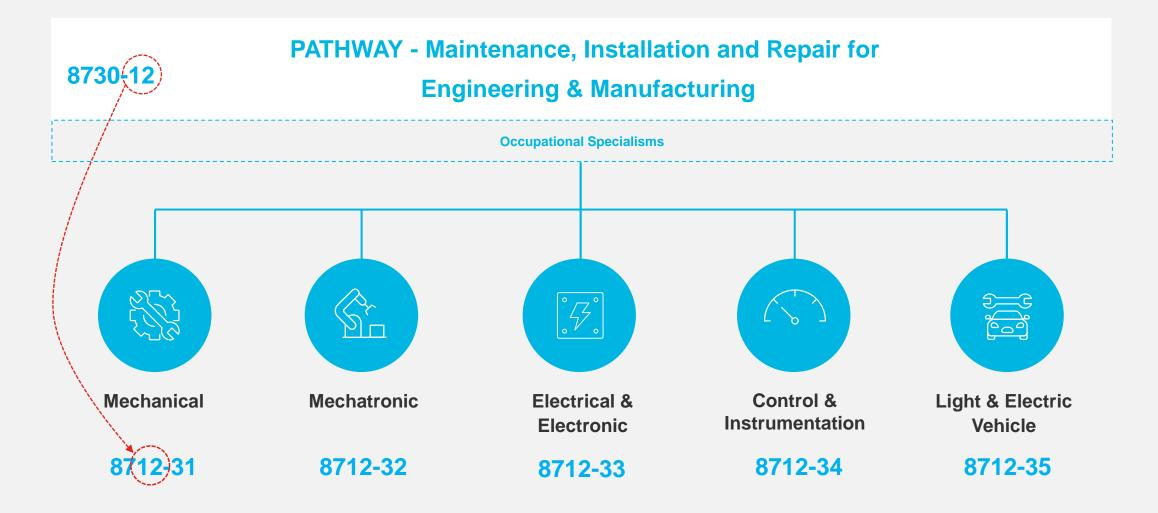
Engineering

8710-38

Route: Construction



Route: Engineering and Manufacturing



Route: Engineering and Manufacturing

PATHWAY – Engineering, Manufacturing, Processing and Control 8730-13 **Original Occupational specialisms** Fitting and **Machining and Composites Fabrication and Assembly Toolmaking** Manufacturing Welding **Technologies Technologies Technologies Technologies** 8713-31 8713-32 8713-34 8713-33

Route: Engineering and Manufacturing

PATHWAY: Design and Development for Engineering & Manufacturing 8730-14 **Occupational Specialisms** Mechanical **Electrical & Control & Structural Engineering Electronic** Instrumentation **Engineering Engineering Engineering** 8714-31 8714-32 8714-34 8714-33

Route: Management and Administration







The team at City & Guilds



Anthony Atkinson
Senior Quality Manager
Quality team

E: Anthony.Atkinson@cityandguilds.com



Liz English

Quality Manager

Quality team

E: Elizabeth.English@cityandguilds.com



Sam Ashman
Technical Advisor
Engineering

E: Samantha.Ashman@cityandguilds.com



Jason Howe
Technical Advisor
Construction

E: Jason.Howe@cityandguilds.com



Rob Mallender

Technical Advisor

Building Service Engineering (BSE)

E: Robert.Mallender@cityandguilds.com



Alison Whittle
Technical Advisor
Post 16

E: Alison.Whittle@cityandguilds.com



Karen Egan
Technical Advisor
Leadership Management

E: Karen.Egan@i-l-m.com



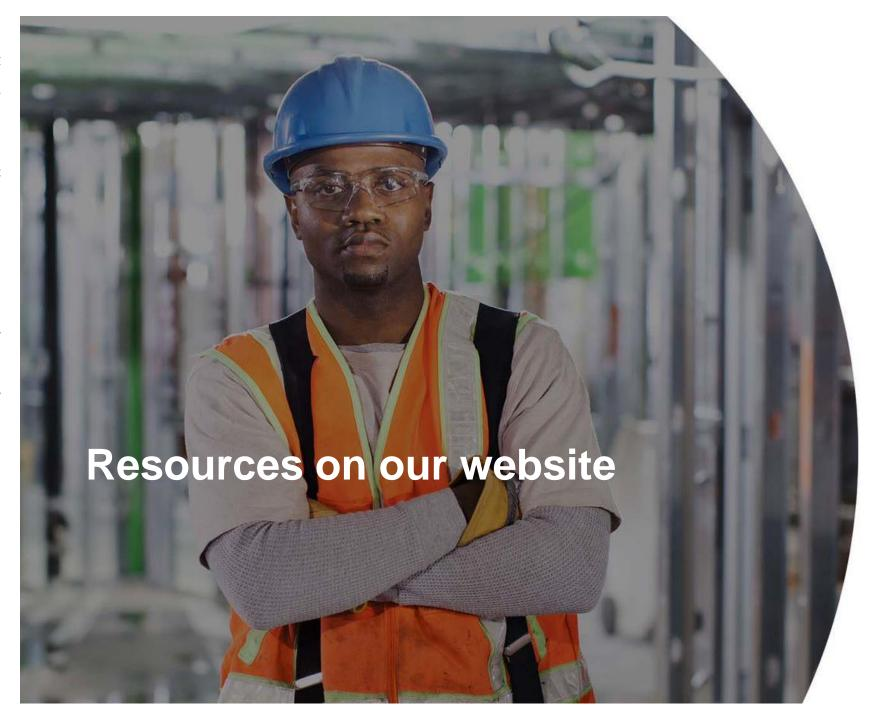
Jill Hansen Technical Advisor Post 16

E: Jill.Hansen@cityandguilds.com



Dom Green
Technical Advisor
Business

E: <u>Dominic.Green@cityandguilds.com</u>





Refreshed 'Resource Hub'

The Resource and Support Hub for T Level Technical Qualifications contains a range of teaching, learning and planning resources for tutors as well as information and support regarding approval, quality assurance, registration, bookings, timelines, fees and previous communications.



- Approval forms and quality assurance documents
- Links to the qualification pages
- Contact update form
- T Level welcome pack
- A range of teaching, learning and planning resources
- Guide for registration and assessment bookings
- Published fees for each Technical Qualification
- Curriculum delivery planners
- Tutor resources including text book samples
- Communications archive, including all our previous ebulletins and newsletters



Qualification pages

The qualification pages contain the information relevant to the individual T Level Technical Qualification. Use the qualification codes in the search bar or the links in the resource hub.

8710 Building Services Engineering for Construction >

8711 Onsite Construction >

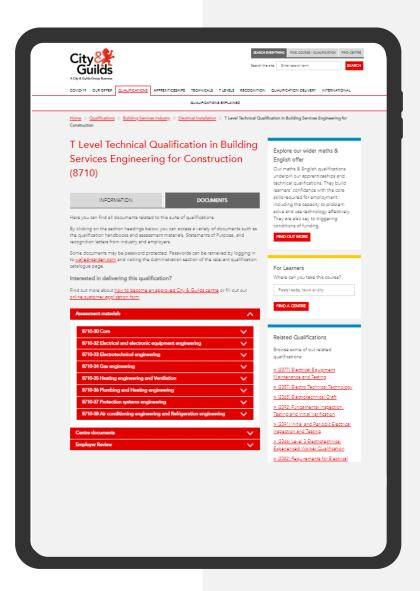
8730 Maintenance, Installation and Repair for Engineering and Manufacturing >

8730 Engineering, Manufacturing, Processing and Control >

8730 Design and Development for Engineering >

8715 Management and Administration >

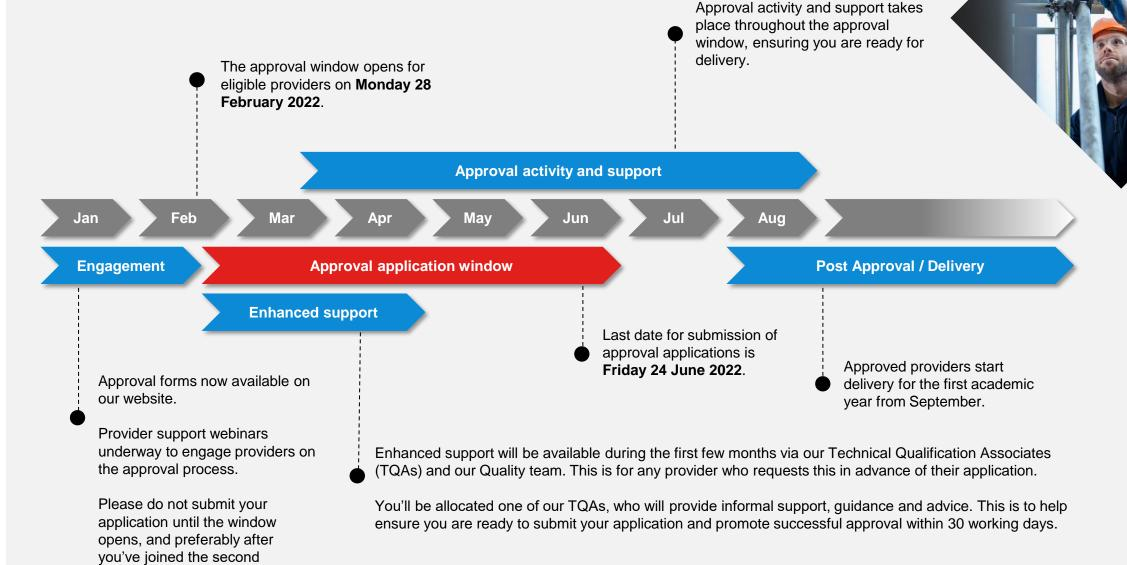
- TQ Specifications (Qualification Handbooks)
- · Sample assessments and guidance for the ESP
- Sample assessment materials for Core Paper 1 and Paper 2
- Guide Standard Exemplification Materials (GSEMs) for the Occupational Specialisms
- Sample assessments for the Occupational Specialisms
- Employer review documents







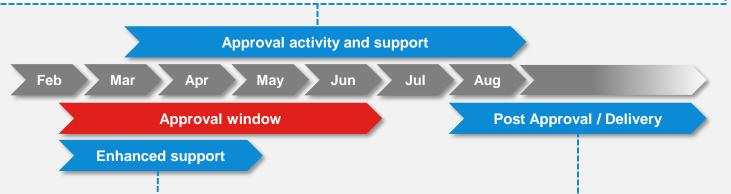
Approval timeline



webinar.

What to expect

- The Quality team reviews your provider approval application to ensure it is sufficient and can progress.
- You will be asked to provide evidence for approval to your TQA via our secure platform.
- Your allocated TQA will review your application, listed resources, self-evaluation plan and provide any advice or support as necessary.
- They will then review your delivery, assessment, IQA and standardisation plans.
- Additional TQAs may support you with approval for particular Occupational Specialisms, these TQAs will share their relevant knowledge and expertise.
- Usually the TQA will arrange a visit to your site(s) to meet with staff, check your physical resources and ensure you are ready for delivery.
- The TQA will submit their final report, including a recommendation on approval and any action/improvement plan to the Quality team. The Quality team will review the content of the report and confirm the final decision.





Enhanced support is available to any provider that requires additional guidance prior to submitting their application.

Our TQAs can provide informal support, guidance, and advice around all aspects of approval including;

- ensuring you have all the relevant policies and procedures in place
- explaining the approval criteria and application requirements
- · discussing various resource requirements
- · answering queries and questions you may have

Support for providers doesn't stop after approval. We will continue to ensure you have access to our TQA as well as other resources such as networks, webinars and our Technical Advisors.

We will continually monitor your progress, complete reviews with you through our annual self-assessment process, as well as carry out monitoring, advisory and/or support activities where we feel they are necessary or where you request them.

We can also agree any required training or standardisation sessions you need your TQA to attend and/or deliver.

Steps to approval



The application is like a self-assessment.

Part of the application will require details of physical resources and staff resources. You'll need to provide details of qualifications and relevant experience for those involved in the delivery of the TQs.

Make sure you have everything ready in advance, including sources of evidence as you'll need to submit these to your allocated TQ Associate (TQA).



When you're confident you're ready, and that you have everything required to enter the approval process, submit your application form in full to us at:

technicals.quality@cityandguilds.co m

We'll review the application, check everything has been completed in full, including the self-assessment action plan.

If there are any concerns, we will return the application to you.



If we're happy, we will agree to process the application and your allocated TQA will review your application, complete an approval activity and support you through the approval process.

Our Technical Qualification Associates (TQAs) have the relevant occupational and quality assurance experience for the TQ, so make sure you get the best use of the time with your TQA.



We aim to acknowledge all applications with two working days and progress your approval (subject to being completed correctly and meeting the initial criteria).

The TQA will contact you within five working days of submission.

As part of the contract with the Institute, the approval process should take no longer than 30 working days.

Where a provider does not cooperate fully during the approval, and 30 working days is reached, we may reject the approval application.

Eligible Provider submits application and supporting evidence



We will review your application with one of our TQ Associates (TQA)



The TQA will arrange an approval activity, and any other support required



The TQA will complete the activity and provide a recommendation to City & Guilds



A decision on approval will be made by City & Guilds, including any action plan








Role of the TQA

- Supports providers prepare for approval, and achievement of approval within 30 working days
- Provides advice, guidance and support to you
- Review approval applications, including supplementary evidence and carry out approval and support activities either in person or remotely
- Conduct and document quality assurance, Technical Qualification advisory and system activities
- Support the training and development of new and existing provider
- Deliver and/or support provider training and standardisation activities (chargeable, available on request)
- Share relevant occupational and quality assurance experience of the TQ with providers to encourage continuous improvement
- Maintain detailed knowledge and understanding of the TQ delivery and assessment requirements as well as the overall T Level programme, sharing knowledge with providers



Role of the TQA



Quality assurance activities

Review eligible provider approval applications, including supplementary evidence and carry out pre-approval and approval and support activities.

Conduct and document quality assurance, risk review, advisory and system activities with providers, in line with City & Guilds and regulatory arrangements.



Provider advice and support

Provide advice, guidance and support to providers.

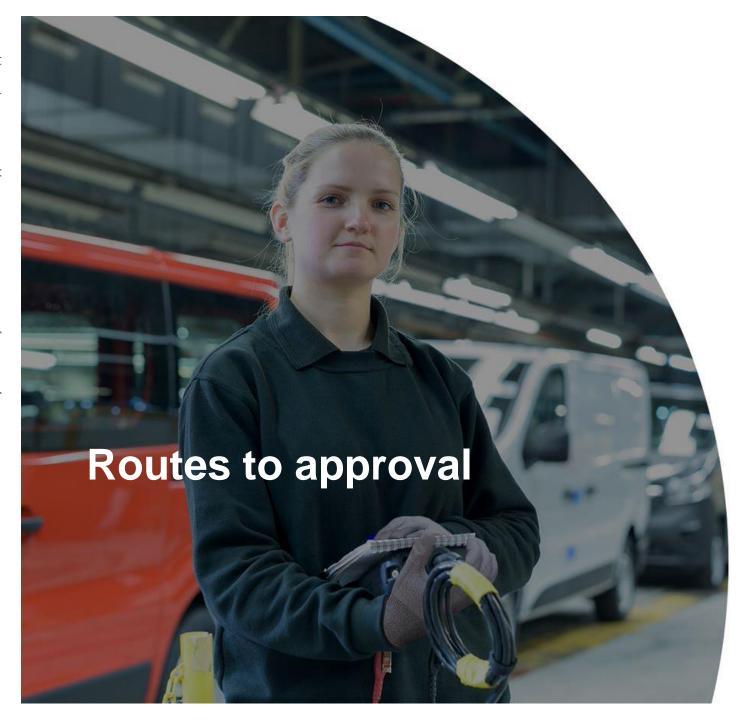
Provide technical expertise.



Training, development and standardisation

Support the training and development of new and existing provider

Delivery and/or support provider training and standardisation activities where requested by the provider and/or the Quality Delivery team

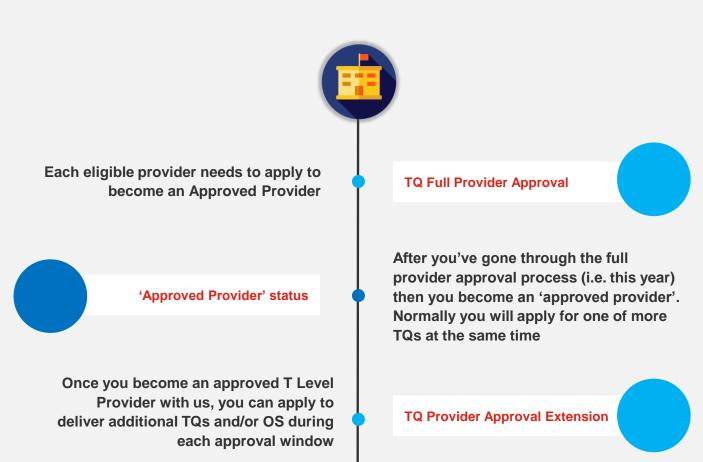




Becoming and Approved Provider

All providers start off as Eligible Providers.

This is regardless of whether you have existing centre approval with City & Guilds, EAL or any other Awarding Organisation




Approval forms

TQ Full Provider Approval

Use this form to apply for Full Provider Approval with City & Guilds to deliver T Level Technical Qualifications. You can apply for TQs as part of the application.

This is a very rigorous process all providers must go through initially.

TL-A1





TQ Provider Approval Extension

Existing approved providers should use the extension form to apply to deliver additional T Level Technical Qualifications or request additional occupational specialism approval.

This is a much simpler process, as it only focuses on your delivery resources, staff etc.

TL-A2



Options

You don't have to apply for Provider Approval and all TQs you are intending to deliver from September 2022 at exactly the same time.

In fact, we strongly recommend you consider staggering each TQ dependent on when you feel you are ready to enter the approval process. This should also help as different teams may be ready at different times. It also reduces the likelihood of us rejecting approval at the 30 working days.

For example here, a new eligible provider is applying for provider approval and also approval for three T Level Technical Qualifications.

Provider Approval Building Services Management and Administration Engineering Eligible provider can submit an application for A further application can be provider and qualification approval made for the next TQ Form: Form: TL-A1 TL-A2 **APRIL** MARCH MAY Form: TL-A2

Onsite Construction

At a later date, when they are ready the provider can submit another application for the next TQ. In this case it can be done through the extension application form

What does approval look like

Full Approval



1 day review

carried out remotely

1 day activity with

the provider

Application submitted

Access to approval portal provided for evidence upload

TQA reviews evidence upload for the provider approval aspect

TQA carries our approval visit (or remote session for M&A)

Approval finalised

Extension Approval



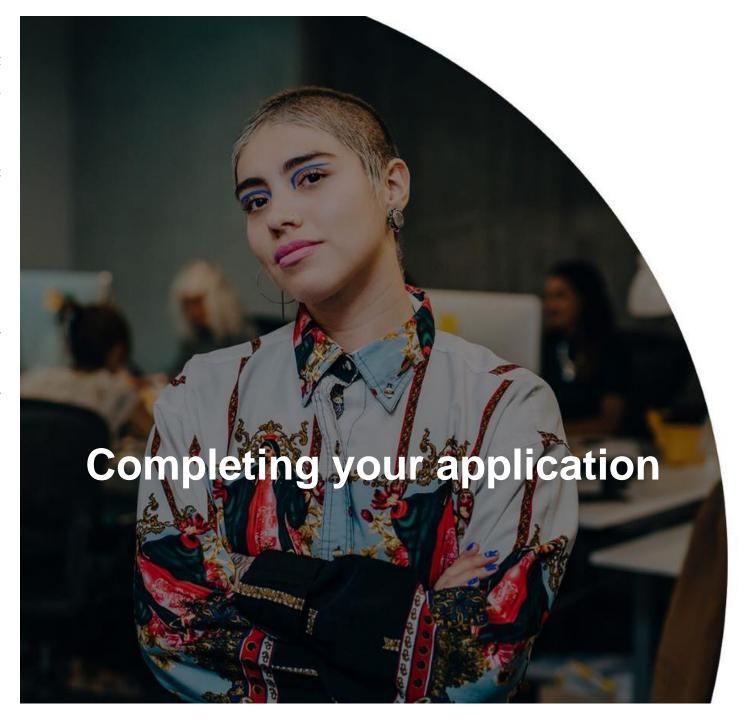
Application submitted

Access to approval portal provided for any pre-visit evidence requested

TQA carries our approval visit (or remote session for M&A)

1 day activity with the provider


Approval finalised





Key resources

When it comes to understanding the requirements for approval, and what you need to ensure is in place for both provider and qualification approval, you need to refer to three key documents:



Approval and Quality Assurance Guidance



Technical Qualification Specification(s)



Approval Application form

Technical Qualification Specification

Within each TQ Specification, there is a breadth of information including structure, assessment methods and core content, physical and staff resources, occupational specialism etc.



Centres must be able to demonstrate that they have access to the equipment and technical resources required to deliver this qualification and its assessment.

- Virtual modelling and CAD software.
- Scientific calculator.
- Manufacturer's instructions. Manufacturer's datasheets.
- Mechanical equipment (hand tools, portable power tools).
- Electrical / electronic equipment (hand tools, soldering irons).
- · Measurement devices, instrumentation and gauges.

Maintenance engineering technologies: Mechanical

- Maintenance manuals and instructions
- Material safety data sheets (MSDS)
- Appropriate risk assessments
- Technical representations
- Inspection and test record sheets
- · Materials and components non-ferrous (titanium and alloys), ferrous, thermosetting, thermoplastics, composites, smart materials, fasteners.
- . Machines drills (pillar and bench), centre lathe, milling machine, linisher, compressor, manual and computer numerical control (CNC), chuck, machine vice, iigs, tooling.
- · Systems pulleys, levers, gearbox, torque converters, clutches (mechanical, electronic, fluid), cooling, lubrication, motors, belts, shafts,
- · Equipment pulleys, jacks, cranes, hoists, lifts.
- · Tools spanners, sockets (ratchet, universal joints, extension bars), screwdrivers, torx, pry bars, punches, chisels, hacksaw, pliers, mole grips, side cutters, bolt cutters, files, hammers, mallets, crimpers, taps and dies, jigsaw, angle grinder, drills, multitool,

A range of measurement and diagnostic tools and equipment - steel rule, dividers, square (engineers, combination), Vernier callipers, gauges (feeler, pressure, slip, height), multimeters, micrometers, thermocouples, dial test indicator (DTI), coordinate measuring machine (CMM), laser level, comparison plates.

Maintenance engineering technologies: Mechatronic

- Maintenance manuals and instructions
- · Material safety data sheets (MSDS)
- · Appropriate risk assessments
- Technical representations
- Inspection and test record sheets
- · A range of components switches, sensors (temperature, flow, level, pressure, light, proximity, position), diodes, transistors, rectifiers, capacitors, RCD's, resistors, inductors, relays, actuators, motors (electric, stepper, control, flow control), visual display units (VDU), human machine interface (HMI), transformers, operational amplifiers, potentiometers.
- A range of machines drills, centre lathe, milling machine, manual and computer numerical
- A range of systems gearbox, cams and followers, pulleys, levers, actuation, cooling, lubrication, integrated systems, robotics, integrated circuits, amplifiers, power supplies,

T Level Technical Qualification in Maintenance, Installation and Repair for Engineering and Manufacturing: Specification

Centre staff should familiarise themselves with the structure, content and assessment requirements of the qualification before designing a course programme.

Staff delivering and assessing these qualifications must be able to demonstrate that they meet the following requirements. They should:

- . be occupationally competent and qualified at or above the level they are delivering
- . have maths and English at Level 2 or be working towards this level of qualification
- . be able to deliver across the breadth and depth of the content of the qualification being
- have recent relevant teaching and assessment experience in the specific area they will be
- teaching, or be working towards this
- demonstrate continuing CPD
- · have experience or training in the following to support the delivery of this technical
 - delivering project-based qualifications
 - preparation for exam-based assessments.

Engineering common core

Staff who are familiar with L3 Engineering and Manufacturing qualifications will be able to teach

Occupational Specialisms specific requirements

Maintenance engineering technologies: Mechanical

Level 3 or above engineering qualification or equivalent. Industrial experience or relevant CPD that demonstrates the occupational competent and requirements for this specialism.

Maintenance engineering technologies: Mechatronic

Level 3 or above engineering qualification or equivalent, Industrial experience or relevant CPD that demonstrates the occupational competent and requirements for this specialism.

Maintenance engineering technologies: Electrical and Electronic

Level 3 or above engineering qualification or equivalent. Industrial experience or relevant CPD that demonstrates the occupational competent and requirements for this specialism

Maintenance engineering technologies: Control and Instrumentation

Level 3 or above engineering qualification or equivalent. Industrial experience or relevant CPD that demonstrates the occupational competent and requirements for this specialism.


Light and Electric Vehicles

Level 3 or above engineering qualification or equivalent. Industrial experience or relevant CPD that demonstrates the occupational competent and requirements for this specialism.

It is recommended that staff assessing these qualifications must meet the above requirements and hold or be working towards a relevant recognised assessor qualification such as a Level 3

T Level Technical Qualification in Maintenance, Installation and Repair for Engineering and Manufacturing: Specification

Engineering common core content



What is this component about?

An introduction to Engineering and Manufacturing, designed to help learners choose a specific pathway and specialism once the common core is delivered

It covers the theoretical knowledge of the Engineering and Manufacturing industry and various disciplines across all sectors that are indicative to the industry.

Learners gain an understanding of what theoretical principles and practices integral to the industry and sector are required to work in it.

Learners will develop their knowledge and understanding of, and skills in:

- . Knowledge of working within the engineering and manufacturing sectors and the professional responsibilities, attitudes, and behaviours required to do so.
- · Knowledge of the essential mathematics and science for engineering and manufacturing.
- Knowledge of mechanical, electrical and mechatronic principles.
- · Knowledge of health and safety principles. . An understanding of the business management required within the sector to provide a product or service with success.
- Skills in project management and delivery of a project.

Learners may be introduced to this component by asking themselves questions such as:

- What are the different sectors in engineering and manufacturing?
- . What does the future look like for this sector, where could it take me?
- · What mathematics and science are involved in engineering and manufacturing?
- How do I read engineering diagrammatic representations?
- · How do I manage and present a project?

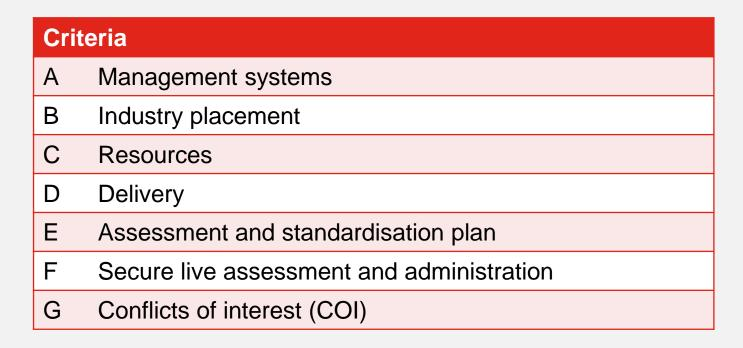
T Level Technical Qualification in Maintenance, Installation and Repair for Engineering and Manufacturing: Specification


Approval criteria

The approval criteria are mapped to the TQ specifications and are designed to ensure the integrity of the qualifications can be maintained for both City & Guilds and the Institute.

They are a rigorous set of criteria, agreed as part of our approval with the Institute.

Don't underestimate what is required of you, especially as part of the provider approval process.






Approval criteria

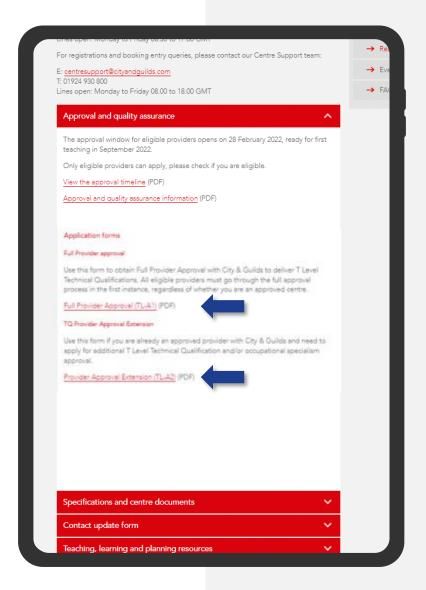
Providers should approach the approval criteria as a self-assessment or confirmatory checklist, to state whether you can meet the criteria necessary for approval.

For each criteria, you'll need to confirm if it is met, selecting either **Yes**, **No** or **Part**.

It is perfectly acceptable to answer 'No' or 'Part' for some criteria (E.g. if a listed policy is not yet in place, you are recruiting staff or are still purchasing equipment)

Some criterion will ask you to detail further information where necessary, and you'll need to note which criteria are marked with the citeria are the ones you will need to provide evidence for via our approval platform.





Criteria A Management Systems

Full Approval

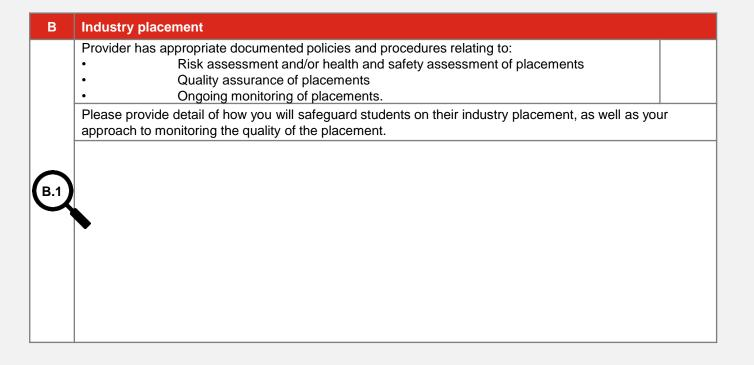
Α	Management Systems
	Effective systems are in place to ensure communication between all levels of staff within the
A.1	organisation and to ensure information is shared.
A.2	Effective systems are in place for communication across placements and staff who work
	remotely or externally to central location.
A.3	Provider Senior Management will ensure sufficient time and resource is allocated to ensure
	effective delivery of the TQ and will review this annually.
A.4	Effective systems are in place to monitor and review the effectiveness of TQ delivery and
	assessment.
	Provider has appropriate documented policies and procedures relating to;
	Student recruitment and induction (including registration)
	Ongoing student support
	Ongoing staff support
	• Safeguarding
	• Equality, diversity, and inclusivity
	Reasonable adjustments
(A.5)	• Appeals
	• Student / staff malpractice, maladministration, and plagiarism Complaints
	Conflict of Interest
	• GDPR
	• Risk assessments
	Health & Safety (including public liability)
	Contingency planning (including withdrawal of provider approval).
A.6	A process is in place for annual review of above policies and procedures.
A.7	A process is in place to notify Awarding Organisation of any changes pertaining to the delivery
	and/or assessment of the TQ (e.g. staff changes).
A.8	Effective system is in place to store accurate and up to date staff data (including CVs,
	qualification certificates, CPD evidence etc.).
A.9	A process is in place to notify the Awarding Organisation and other relevant parties where
	changes to the delivery and/or assessment of the TQ may affect the providers ability to meet
	our approval criteria.
A.10	Effective system is in place to store accurate and up to date student data (including student
	details, assessment and internal verification records, records of standardisation etc.).
A.11	All student data is stored securely in line with GDPR and data protection legislation.
A.12	Provider will ensure all assessment records are retained for a minimum period of three years
	post certification.

Extension Approval

Α	Management Systems
	Since your initial Provider Approval with City & Guilds, and any subsequent annual self- assessment report, have there been any changes (such as to policies) in relation to Approval criteria A (Management Systems)?
	Yes No
	If yes, please detail below:
A.1	

Criteria B Industry placement

Full Approval



Criteria C Resources

Full Approval

Extension Approval

Resources The provider has access to the appropriate resources to meet the specification of the TQ and its delivery and assessment. **C.2** There are sufficient staff to meet the demand of the TQ. Staff have the relevant competencies, occupational competence and knowledge required for the delivery and/or assessment of the TQ. There are effective systems in place to ensure staff are adequately supported in their role. Effective systems are in place to ensure Continuous Professional Development (CPD) of all staff involved in the delivery of the TQ. **C.6** Staff have adequate time and access to complete CPD. Resources for assessment in the workplace or Realistic Working C.7 | Environment (RWE) as specified by the standards setting body / specification are available and are robust. Any third-party agreements are recorded, impact assessed and made available for review. (It may be necessary for the TQA to check suitability of premises and resources for third-party agreements.) Please provide details of resources in place, including any third-party C.8 agreements and how you manage these:

For qualification approval, these criteria will be checked by the TQA when they complete their approval visit, but you'll be provided access to our portal to upload some evidence in advance.

Criteria D Delivery

Full Approval

D	Delivery
D.1	There is a detailed programme of delivery in place which is realistic and meets the needs of the TQ specification. Evidence of this may include a detailed induction process or plan for students or cohorts, a curriculum plan or scheme of work.
D.2	Phere is an initial diagnostics process in place for all students to ensure they are suitably supported.
D.3	There is a process in place to ensure students' individual needs are assessed, matched against the requirements for the TQ and an individual assessment plan implemented (including initial diagnostics).
D.4	There are regular opportunities to review student progress and support.
D.5	Students receive a handbook which contains accurate information relating to the delivery of the TQ.
D.6	tudents are advised of any technical needs for the TQ and the support that will be delivered by the provider.

Criteria E Assessment and standardisation plan

Full Approval

Е	Assessment and standardisation plan
E.1	A plan is in place to ensure all Internal Assessors and key staff are trained in line with the marking, standardisation and moderation guidance provided by City & Guilds.
E.2	Provider has a detailed and robust plan of how they intend to ensure that Internal Assessors and quality assurance staff will be adequately trained to ensure reliable and consistent marking.
E.3	Provider has a detailed and robust plan how they intend to ensure that there is an effective internal quality assurance process to actively monitor marking.
E.4	Provider understands how additional activities (webinars, training workshops etc) provided by City & Guilds will support reliable marking and standardisation.
(E.5)	An effective standardisation plan is in place to ensure accurate, consistent, and standardised marking across all Internal Assessors.
E.6	Provider can outline how it will identify and mitigate any risk where an Internal Assessor is deemed not to be providing reliable results.
	Please provide detail of your assessment and standardisation plan, how you will implement this and how you intend to mitigate risk to internal assessment:

Criteria F Secure live assessment and administration

Full Approval

F	Secure live assessment and administration
F.1	Provider will comply with the requirements set out by City & Guilds for the delivery and assessments of the TQ.
F.2	There are effective procedures in place to identify assessment that may not be the students own work (plagiarism).
F.3	There are effective procedures in place to confirm student identification and record student attendance.
(F.4)	There is a clearly identified examinations policy and procedure that meets with City & Guilds requirements for the TQ, as well as JCQ ICE requirements.
F.5	The provider has in place a detailed Invigilation policy and can demonstrate that Invigilators are suitably trained.
F.6	Assessment locations are known to City & Guilds and meet with City & Guilds and JCQ ICE requirements.
F.7	The provider ensures the safe storage, distribution, and collection of all assessment and/or exam material in line with JCQ ICE requirements.
F.8	Systems are in place to ensure only authorised personnel have access to assessment or exam material and the platforms used to facilitate online exams.

F	Secure live assessment and administration	
	Since your initial Provider Approval with City & Guilds, and a subsequent annual self-assessment report, are there any ch relation to approval criteria F – Secure live assessment and administration? This could include:	•
	Policies	
F.1	Procedures	
• • • •	Assessment sites / locations	_
	 Changes to safe storage, distribution, and collection of Relevant staff changes 	f assessment
	Yes No	
	If yes, please detail below:	
F.2	Assessment locations are known to City & Guilds and meet City & Guilds and JCQ ICE requirements.	with
F.3	Have you been inspected by JCQ since you became an Approved Provider to deliver T level Technical Qualifications with City & Guilds?	Yes
F.4	Date of last activity	
F.5	Have you received any sanctions from any other Awarding organisation in relation to examinations since Provider Approval (e.g. actions following an exam audit)	Yes
	If yes, please detail below:	

Criteria G

Full Approval

G Conflicts of Interest (COI)

Providers must notify all conflicts of interest (COI) to City & Guilds, adhering to a robust policy and procedure throughout delivery. Any undisclosed COIs will result in prompt intervention by City & Guilds and corrective action taken, which in serious cases will result in sanctions. Failure to address COIs will result in suspension and/or removal of approval.

G.1	Provider will comply with requirements for notification of all Conflicts of Interest
G.1	immediately to City & Guilds.

- G.2 The provider has in place a robust Conflicts of Interest policy, and will always adhere to this throughout delivery.
- G.3 There are effective procedures in place to identify all Conflicts of Interest (potential and actual) and notify these to City & Guilds immediately.

Are there any Conflicts of Interest to declare as part of your application? If yes, please provide detail below, including which TQ(s) they impact:

Extension Approval

G Conflicts of Interest (COI)

Providers must notify all conflicts of interest (COI) to City & Guilds, adhering to a robust policy and procedure throughout delivery. Any undisclosed COIs will result in prompt intervention by City & Guilds and corrective action taken, which in serious cases will result in sanctions. Failure to address COIs will result in suspension and/or removal of approval.

Since your initial Provider Approval with City & Guilds, and any subsequent annual self-assessment report, are there any Conflicts of Interest to declare as part of this application? If yes please provide detail below, including which TQ(s) they impact:

Yes

No

If yes, please detail below:

Self-evaluation action plan

	Effective systems are in place to ensure communication between all levels of staff within the	34
A.1	organisation and to ensure information is shared.	Yes
A.2	Effective systems are in place for communication across placements and staff who work remotely or externally to central location.	Yes
A.3	Provider Senior Management will ensure sufficient time and resource is allocated to ensure effective delivery of the TQ and will review this annually.	Yes
A.4	Effective systems are in place to monitor and review the effectiveness of TQ delivery and assessment.	Yes
A. 5	Provider has appropriate documented policies and procedures relating to; Student recruitment and induction (including registration) Ongoing student support Safeguarding Equality, diversity, and inclusivity Reasonable adjustments Appeals Student / staff malpractice, maladministration, and plagiarism Complaints Complict of Interest GDPR Risk assessments Health & Safety (including public liability) Contingency planning (including withdrawal of provider approval).	Part
A.6	A process is in place for annual review of above policies and procedures.	

Following the list of criteria, you're then required to provide detail around how you will (prior to starting delivery) address any of the criteria which you answered as "no" or "part".

We understand not everything is going to be in place at your approval visit, so as long as you document this, your TQA will take this into consideration. It also provides clarification where you may need more tailored support.

Each criteria has a unique reference number (such as A.5 or C.2). For any criteria answered 'no' or 'part' you **must** reference this in the self-evaluation action plan.

Section 4 Self-evaluation Action Plan (Approval Criteria)

For any questions in section 3 (criteria A – G) that require further action, please provide your action plan detailing how you intend to address these criteria prior to approval. Actions must be Specific, Measurable, Attainable, Relevant and Timely (SMART).

Please ensure you provide the criteria reference(s) for each action.

1	Ar,proval	proval criteria action plan	
	Ref. ♥	Action plan detail	
	1.5	We do not have a contingency planning policy which includes circumstances where approval is withdrawn for T levels. We will need to address this, discussing with the TQA and ensure the policy is provided in first draft for review as part of the approval process.	
	·		
	·		
	·		







Next steps

1. Book onto the next relevant Webinar

Construction, BSE and Engineering (2 of 2)

Date: Tuesday 01 March 2022

Time: 10.00-11.30 GMT

Register <u>here</u>

Management and Administration (2 of 2)

Date: Tuesday 01 March 2022

Time: 13.00-14.30 GMT

Register here

- 2. Download and digest the information from the approval and quality assurance guide, timelines etc
- 3. Make sure everyone involved has a comprehensive understand of the TQ Specification, particularly content, resources, staffing, assessment approach etc.
- 4. Start to prepare evidence for the approval process
- 5. Reach out to the Quality team if you want to set up any additional support sessions or talk through anything in this webinar today in greater detail.
- 6. Check the T Levels **Events and Webinars** page and book onto any TQ specific webinars

Quality team



Contact us

Monday - Friday | 08:30 - 17:00 GMT

- 0300 303 53 52
- technicals.quality@cityandguilds.com

Web chat available here.

Contact update form

Please make sure that we have your details on our database.

This helps us to ensure we can contact the relevant people at each provider.

Use our <u>Contact update</u> <u>form</u> which you can find on our Resource Hub.

