
Construction & BSE T Level Webinar

Friday 22nd May

Construction Portfolio







T Levels

Construction: On-site and Building Service Engineering (BSE)

Welcome to todays webinar, we will be starting shortly



Agenda

- 1. Introduction to the webinar and panel
- 2. Covid-19-
- 3. Introduction to T Levels-
- 4. Construction and BSE routes-
- 5. Milestones- Where are we?
- 6. Working with us and Employer Industry Board
- 7. Support and guidance
- 8. Connect with us
- 9. Q&A









Introductions

Technical Advisor

Construction- Jason Howe



Technical Advisor

BSE- Rob Mallender



Industry Manager

BSE- Salim Visram







Supporting Customers – Covid-19

We understand that these are extraordinary and unprecedented times, and we are working closely with education providers, employers and governments to monitor the Covid-19 situation, and putting in place measures to support our employees, customers and stakeholders.


To remain updating please keep checking our dedicated webpages here - <u>Covid-19</u> <u>pages of our website</u>

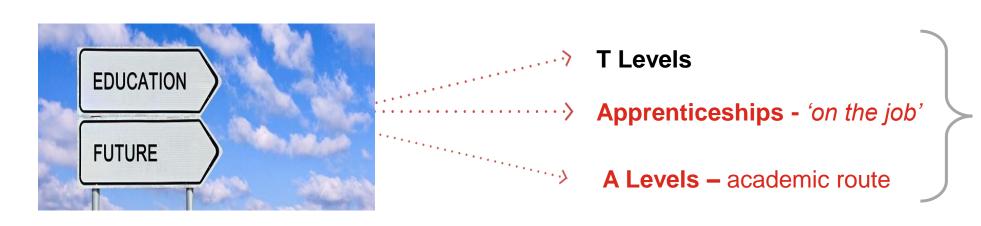
Please send direct questions to - Product.cs@cityandguilds.com





What are T Levels and Technical Qualifications?





T Levels will become 1 of 3 major options when a student reaches Level 3

Key principles

To ensure the skills system responds to the changing labour market, employers, providers and other partners need to be involved in both design and delivery.

Co-creation: shaping occupational standards and designing wider T Level content.

Co-delivery: employers offering industry placements to T Level students so they can apply the knowledge and skills they have learnt in college.





T Level programme composition

1800 hours over two years. Achievement of T Level must include all components. UCAS points will be attached and will be equivalent to 3 A levels.



20-50% Total TQ time

Graded A* - E

Core 1 Concepts & theories

Core 2 Transferable/Core skills

Assessment:

- External exam
- Substantial employer set project

OCCUPATIONAL SPECIALISM

50-80% Total TQ time

Graded Pass/merit/distinction

Based on occupational maps

No less than 50% of the total qualification

planned time

Threshold competency

Assessment:

Synoptic practical assignment(s)

WORK
PLACEMENT
315-420 hours
Min 45-60 days

Maths, English and digital skills GCSE or Functional Skills Level 2 (other requirements set by T Level panel)

Enrichment

– tutorial



Technical Qualification Design

Construction

Building Services Engineering



Technical Qualification overview for Construction: On-site



Occupational specialisms: Synoptic Assignment (practical tasks)



Learners must complete;

- Construction core
- one occupational specialism



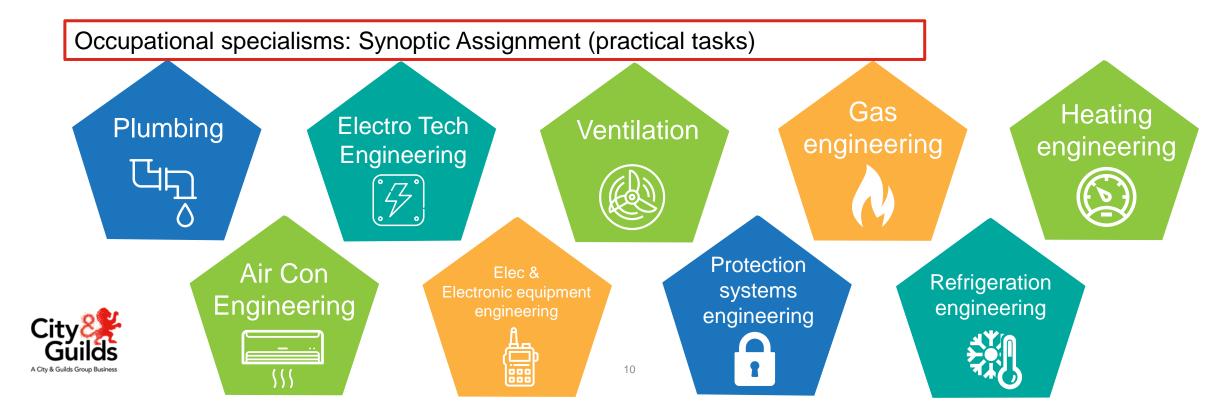
Technical Qualification overview for Construction: Building Service Engineering (BSE)



BSE Core Component External Exam & Employer set project


Learners must complete:

- Construction Core
- BSE Core
- 2 Occupational specialisms



Milestones – Where are we?





Milestone 2

Employers and providers input Validation and development- TQ and SAMs



Milestone 3

Employers and providers input Validation and development- TQ and SAMs

Draft TQ content and assessments were submitted to IfATE and the Industry Panel April 2020. Feedback was very positive with focus points.



Milestone 2 is currently underway.
Validation sessions have taken place with providers and employers.
Submission to IfATE June 2020.

Full approval submission to IFATE and OFQUAL







Future Webinars

Milestone and TQ development update

Friday 22nd May 13.00-14.00 https://attendee.gotowebinar.com/register/1803910859858274315

Monday 15th June 14.00-15.00 https://attendee.gotowebinar.com/register/8280048641110348043

Generic Construction & BSE with 2022 providers

Monday 13th July 13.00-14.00 https://attendee.gotowebinar.com/register/8679019629388437515

12-month countdown

Thursday 3rd September 14.00-15.00 https://attendee.gotowebinar.com/register/6459626821420304651

Tuesday 8th September 11.00-12.00 https://attendee.gotowebinar.com/register/621705916317026023







Working with us

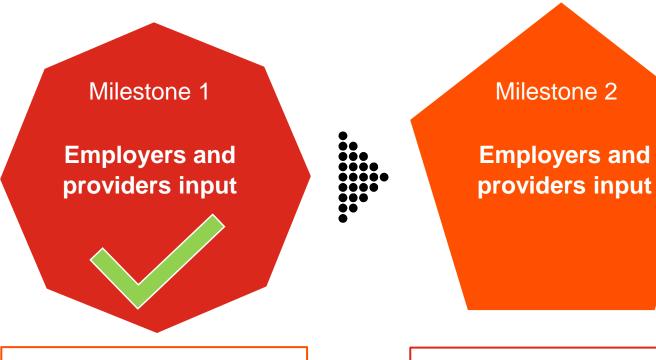
Construction

Building Services Engineering





Milestones - time to get involved



TQ specification final, sample assessment materials for each pathway, final assessment strategy



Full approval submission to IFATE and OFQUAL





Draft TQ specifications for each pathway, draft assessment strategy,

TQ approval criteria



Working with us

We're keen to work with sector specialist groups and providers, we value your input and want to understand the best ways of working with you.

We can be flexible with dates and means of communicating, we just want to ensure your input is gained.

Get in touch: qualdevelopment@cityandguilds.com



'I would encourage everybody to get involved in helping to shape the future of our industry through these T-levels'

Martyn Price MBE

Chairman of the CCATF

(Cross-industry Construction Apprenticeship Task Force)





Employer Industry Board

In early summer 2020 we are looking to launch our new look collaborative Employer Industry Board for Construction and Building Services.

The EIB will be integral to our future developments in the Construction and BSE industry.

This board will be made up of trusted representatives. They collectively will come together regularly to discuss and highlight industry changes and demands that will influence the future training and development of both the Construction and BSE qualifications and assessments.

If you would like more information regarding the Employer Industry Board please contact Jason Howe- Jason.howe@cityandguilds.com or

Salim Visram- Salim. Visram@cityandguilds.com







BSE On-Site Employer Panel Members





































Institute of Carpenters





Support you Supporting 2021 providers





Support and guidance

Ready to Support eligible providers & stakeholder engagement New Webpage for T levels

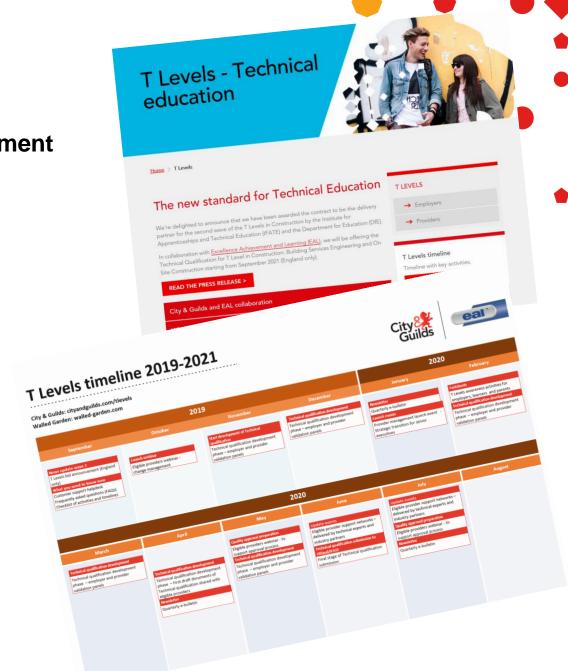
- Timelines
- FAQs
- Links to DfE and IfATE key documents
- Eligible provider approval criteria

Next steps


- Follow up with copy or presentation
- Sign up for T-Level updates

https://www.cityandguilds.com/tlevels





Content Review



Short introduction to T Levels webinar

https://www.youtube.com/watch?v=GPq9g35Opew&feature=youtu.be&utm_source=Skills%20Credentialing&utm_medium=email&utm_campaign=11320718_UKC_T_Levels_Post-12.02.20_Webinar_Attendees&dm_i=1LRT,6QN4E,KISD1U,QXD97,1

Building Services Engineering technical content

https://www.cityandguilds.com/-/media/cityandguilds-site/documents/t-levels/8710-31-l3-bse-t-level-draft-qualification-content-pack-pdf.ashx?la=en&hash=417482137E105D7E4222C80FDA04E67D0BDA8C83

Onsite construction technical content

https://www.cityandguilds.com/-/media/cityandguilds-site/documents/t-levels/8710-30-l3-on-site-construction-t-level-draft-gualification-content-pack-pdf.ashx?la=en&hash=F3DDAA689048EBB1546F28A5C9F1B345962E47A0

In addition, please see the link to the survey where your feedback can be captured: https://www.quicksurveys.com/s/Rg87Tc



Contact Details



Technical Advisor- Construction
Jason Howe
Jason.Howe@cityandguilds.com
07912 042313



Technical Advisor- BSE

Rob Mallender

Robert.Mallender.Howe@cityandguilds.com

07789 926163



Industry Manager- BSE
Salim Visram
Salim.Visram@cityandguilds.com
07774 017435





Get in touch (Development and Validation): qualdevelopment@cityandguilds.com

Connect with us

If you use social media platforms please follow and connect with us.



LinkedIn- https://www.linkedin.com/groups/13628606/



Twitter- @ConstructionCG





Email- Construction@cityandguilds.com



Email- Buildingservices@cityandguilds.com

Email updates- Register for email updates. See screen shot below.

Below is a screen shot of the bottom of the City & Guilds home page. Click email updates and register or alternatively follow the link below to register for direct T-Level updates and information. https://www.cityandguilds.com/tlevels





Tools and Support

Walled Garden

SmartScreen

Learning Assistant

e-volve


Events

Email Updates

Questions answers







Thank you for your time.

We look forward to working with you in the future.

