
Level 2 Digital Electronics 2 (7267-425)



e-Quals Assignment guide for CandidatesAssignment A

www.cityandguilds.com/e-quals07 January 2010 Version 1.0



About City & Guilds

City & Guilds is the UK's leading provider of vocational qualifications, offering over 500 awards across a wide range of industries, and progressing from entry level to the highest levels of professional achievement. With over 8500 centres in 100 countries, City & Guilds is recognised by employers worldwide for providing qualifications that offer proof of the skills they need to get the job done.

City & Guilds Group

The City & Guilds Group includes City & Guilds, ILM (the Institute of Leadership & Management) which provides management qualifications, learning materials and membership services, NPTC which offers land-based qualifications and membership services, and HAB (the Hospitality Awarding Body). City & Guilds also manages the Engineering Council Examinations on behalf of the Engineering Council.

Equal opportunities

City & Guilds fully supports the principle of equal opportunities and we are committed to satisfying this principle in all our activities and published material. A copy of our equal opportunities policy statement is available on the City & Guilds website.

Copyright

The content of this document is, unless otherwise indicated, © The City and Guilds of London Institute 2010 and may not be copied, reproduced or distributed without prior written consent.

However, approved City & Guilds centres and learners studying for City & Guilds qualifications may photocopy this document free of charge and/or include a locked PDF version of it on centre intranets on the following conditions:

- centre staff may copy the material only for the purpose of teaching learners working towards a City & Guilds qualification, or for internal administration purposes
- learners may copy the material only for their own use when working towards a City & Guilds qualification

The Standard Copying Conditions on the City & Guilds website also apply.

Please note: National Occupational Standards are not © The City and Guilds of London Institute. Please check the conditions upon which they may be copied with the relevant Sector Skills Council.

Publications

City & Guilds publications are available on the City & Guilds website or from our Publications Sales department at the address below or by telephoning +44 (0)20 7294 2850 or faxing +44 (0)20 7294 3387.

Every effort has been made to ensure that the information contained in this publication is true and correct at the time of going to press. However, City & Guilds' products and services are subject to continuous development and improvement and the right is reserved to change products and services from time to time. City & Guilds cannot accept liability for loss or damage arising from the use of information in this publication.

City & Guilds
1 Giltspur Street
London EC1A 9DD
T +44 (0)20 7294 2800
F +44 (0)20 7294 2400

www.cityandguilds.com learnersupport@cityandguilds.com

Contents

Level 2 Digital Electronics 2 (7267-425)

Introduction – Information for Candidates	2
Candidate instructions	3

1

Level 2 Digital Electronics 2 (7267-425) Assignment A

Introduction – Information for Candidates

About this document

This assignment comprises all of the assessment for Level 2 Digital Electronics 2 (7267-425).

Health and safety

You are asked to consider the importance of safe working practices at all times.

You are responsible for maintaining the safety of others as well as your own. Anyone behaving in an unsafe fashion will be stopped and a suitable warning given. You will **not** be allowed to continue with an assignment if you compromise any of the Health and Safety requirements. This may seem rather strict but, apart from the potentially unpleasant consequences, you must acquire the habits required for the workplace.

Time allowance

The recommended time allowance for this assignment is **4 hours**.

Level 2 Digital Electronics 2 (7267-425)

Candidate instructions

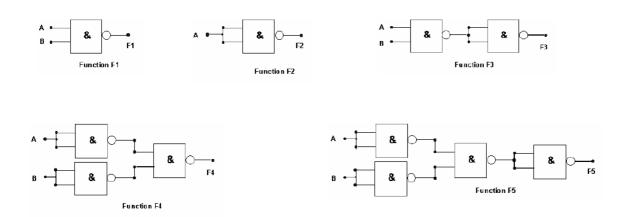
Time allowance: 4 hours

Assignment set up:

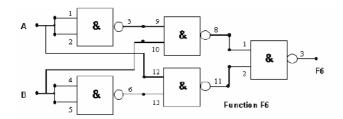
This assignment is made up of **five** tasks

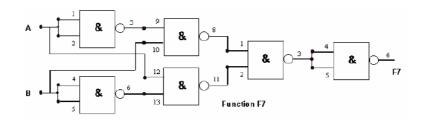
- Task A Combinational logic
- Task B Logic systems 555 timer multivibrator
- Task C Digital circuitry measurements
- Task D Health and Safety
- Task E Multiple-choice questions

Task A - Combinational logic



- For each of the circuits labelled Function F1, F2, F3, F4 and F5 above, determine and record the truth table.
- 2 From the truth tables, determine the logic function for each circuit.





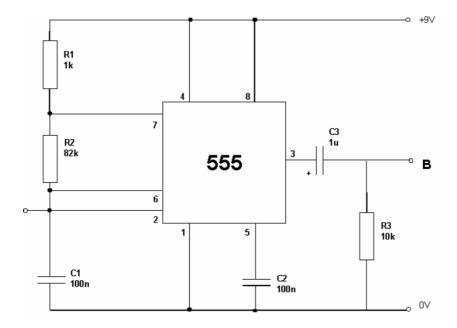
You will be provided with

- two 7400 QUAD 2-input NAND gates
- a prototyping board
- a suitable wire to form jumper links
- a 5V d.c. power supply
- a logic probe.
- 3 Construct the circuit as shown in Function F6 above, and check with your assessor that the circuit is correct before proceeding.
- 4 Test the circuit by applying all input combinations while using the logic probe to monitor the output and so construct a truth table for the circuit.
- 5 Determine and record the overall logic function of the circuit.
- 6 Repeat Tasks A3 to A5 for the circuit shown in Function F7 above.

Task B – Logic systems– 555 timer multivibrator

You will be provided with:

- a 555 timer IC circuit (below)
- a 9V d.c. power supply
- a multimeter
- an oscilloscope.



- 1 Connect the circuit to the power supply and use the multimeter to measure each of the following:
 - The current taken by the circuit.
 - d.c. voltage at pin 7 of the IC.
 - a.c. voltage at pin 6 of the IC.
- 2 Connect the oscilloscope to test point B and sketch two cycles of the waveform on graph paper or other suitable media and scale the axes.
- 3 For the waveform at test point B, calculate each of the following:
 - Peak-to-peak voltage.
 - Periodic time.
 - Frequency.
- 4 State whether the circuit is astable, monostable or bistable.

Task C - Digital circuitry measurements

You will be provided with:

- a digital circuit board (with circuit diagram)
- a suitable low voltage d.c. power supply
- an oscilloscope.
- 1 Connect the digital circuit board to the power supply. Measure and record the frequencies at the two points as specified by your assessor.
- 2 Connect the oscilloscope to a further point specified by your assessor and sketch two cycles of the waveform on graph paper or other suitable media and scale the axes.
- 3 From the observed waveform, determine each of the following:
 - Periodic time.
 - Frequency.
 - Mark/space ratio.

Task D - Health and Safety

With regard to health and safety at work, answer the following questions.

- 1 List **three** negative attitudes which contribute to accidents at work.
- 2 List **three** positive attitudes that prevent accidents and injury at work.
- 3 Define each of the following terms:
 - Hazard.
 - Risk.
- 4 State **three** examples of the use of protective clothing and equipment when carrying out electronic product assembly.

Task E – Multiple-choice questions

Your assessor will now give you a multiple-choice answer sheet containing **four** multiple-choice questions. Answer **all** of the questions and hand your answer sheet back to your assessor.

When you have finished working:

- Sign each document above your name and label all removable storage media with your name.
- Hand all paperwork and removable storage media to your assessor.

If the assignment is taken over more than one period, all paperwork and removable media must be returned to the test supervisor at the end of each sitting.

End of assignment

Published by City & Guilds 1 Giltspur Street London EC1A 9DD T +44 (0)20 7294 2468 F +44 (0)20 7294 2400 www.cityandguilds.com

City & Guilds is a registered charity established to promote education and training