

# General guidance for candidates

#### General guidance

This is a formal assessment that you will be marked and graded on. You will be marked on the quality and accuracy of your practical performance and any written work you produce. It SMEN is therefore important that you carry your work out to the highest standard you can. You should show how well you know and understand the subject and how you are able to use your knowledge and skills together to complete the tasks.

#### Plagiarism

This is an assessment of your abilities, so the work must be all your own work and G under the conditions stated. You will be asked to sign a declaration that you have that any outside help with the assessment.

Your tutor is allowed to give you some help understanding the assignment ipstructions if necessary, but they will record any other guidance you need and this will **S**e taken into account during marking.

Plagiarism is the failure to acknowledge sources properly and/ Se submission of another this assignment. person's work as if it were your own. Plagiarism is not allowed

Where research is allowed, your tutor must be able to identify which work you have done yourself, and what you have found from other sources the therefore important to make sure you acknowledge all sources and clearly reference any information taken from them.

## Timings and planning

Where you have to plan your time, you should take care to make sure you have divided the time available between tasks appropriately. In some assignments, there are specified timings which cannot be changed an which need to be taken into account. You should check your plan is appropriate with your tutor.

If you have a good reason for heading more time, you will need to explain the reasons to your tutor and agree a new deadline date. Changes to dates will be at the discretion of the tutor, and they may not make work that is handed in after the agreed deadlines.

## Health and Safet

You must always rk safely, in particular while you are carrying out practical tasks. You must always following relevant Health and Safety regulations and codes of practice.

If your working in a way that is unsafe for yourself or others, they will ask you to stor mediately, and tell you why. Your tutor will not be able to reassess you until they The you are ready for assessment and can work safely.

## Presentation of work

Presentation of work must be neat and appropriate to the task.

You should make sure that each piece of evidence including any proformas eg record/job cards are clearly labelled with your name and the assignment reference.

PAST ASSIGNMENT (2019)-DONOTUSE FOR LIVE ASSESSMENT

0172-030 Synoptic Assignment Pack 2018-2019

<text><text>

Produce a husbandry care plan for the new animal in the collection allocated by your tutor.

<text><text><text><text><text><text> Leask out on your own, under supervised conditions. That you must produce for marking: • Your husbandry care plan including the consequences of not following it. ditional evidence of your performance that must be captured for • N/A Your plan should also include the consequences of not following your husbandry plan.

## Task 2

Carry out routine husbandry tasks for the animal from Task 1 and provide a verbal WEASSCONTIN commentary to your tutor as you are carrying out the task.

You will be given access to your plan from Task 1.

#### Conditions of assessment:

You must carry out the practical task on your own, under supervised conditions.

You will use the animal from Task 1 to complete this task.

#### What you must produce for marking:

• N/A

Additional evidence of your performance that must be captured for marking:
Your tutor's notes of your working practice describing details of your performance and your verbal commentary during practical task. et scribert at the second at t

<text><text><text><text><text><text> One of the animals in your care has become pregnant/gravid. They are the same species as

Lusk out on your own, under supervised conditions. hat you must produce for marking: • Your review and recommendations in a written format of your chock. ditional evidence of your performance that must be captured to the second se

### Task 4

Carry out a health check on an animal using appropriate handling and restraint techniques, recording your results. You should provide a verbal commentary whilst conducting your health check.

FSMENT Your tutor will provide you with a health check record sheet for you to record results from the health check on.

Your tutor will allocate an animal for you to use in your health check.

#### Conditions of assessment:

You must carry out the practical task on your own, under supervised conditions.

Your tutor will allocate an animal to complete this task, which will be different to the animal used for Tasks 1 and 2.

### What you must produce for marking:

• Your completed health check record sheet with the find from the health check.

# Additional evidence of your performance that must be the performance that

g prace g prace prest host Your tutor's notes of your working practice describing details of your performance and your verbal commentary during practical task.

## Task 5

a) Produce a plan to observe the behaviour of an animal.

Your plan should also include the strengths and weaknesses of your chosen behaviour sampling technique.

- Conditions of assessment:
  You must complete both parts of the task on your own, under supervised conditions
  Your tutor will allocate the same animal you used for Task 4 for this task.
  Your observation should last for a minimum of 30 minutes.
  What you must produce for marking:
  Your plan in a format of your choice including the trendthe chosen sampling techniques.
  Your findings from the observation

# past Assignment and be Additional evidence of your performance that must be captured for marking:

<text>

# Task instructions for centres

#### Resources

Candidates must have access to a suitable range of resources to carry out the tasks and to have the opportunity to choose materials demonstrating the ability to select from a range of appropriate materials.

Task 1	2-3 hours
Task 2	1-2 hours
Task 3	2-3 hours
Task 4	1 hour
Task 5	2-3 hours
Task 6	1-2 hours

--3 hours 1-2 hours 1-2 hours The guidance should not be shared with candidates. Candidates should be given the assignment brief on Mone were seesement. It is important that the tutors allocate the be point of giving out the brief in order to end is recommended that where pre-weeks of the candidate ' term break falle.

Tasks 1 and 2 can be given to candidates at the beginning of the first live assessment. Tasks 3, 4, 5, and 6 should only be aven to candidates at the start of the supervised session for each of the corresponding tasks and not in advance. Tasks 1, 2 and 3 need to be completed in order. Tasks 4 and 5 do not need to be completed in order, but both need to be completed before the candidates can sit Task 6.

need to be completed on the same day. It is best practice to leave no more The tasks between linked tasks (1a, 1b). than tw

e animal and one small animal must be used for this assignment from the following

Small animal: companion animals (dog or cat), small mammals (rabbit and rodents) or small exotics animal (an animal not indigenous to the UK).

Large animal: large mammals (goat, camelids, horses, ponies, donkey, pig or other available large mammals) or large exotic animal.

For the purpose of this synoptic assignment, all companion animals are deemed as small animals. If a large animal is used for Tasks 1, 2 and 3, then a small animal should be used for Tasks 4, 5 and 6 or vice versa.

## Task 1 and task 2:

Tutors must ensure that the same animal is allocated for Tasks 1 and 2.

SMEN If a large animal is used for Tasks 1, 2 and 3, then a small animal should be used for Tasks 4, 5 and 6 or vice versa.

## Task 1 and Task 3:

Candidates should be given a week after being given the brief to enable research to t place. Tutors should be reminded evidence may need to be uploaded for moderation. notes may be typed or handwritten and should not be more than **two** sides of A4 baser for Task 1 and **one** side of A4 for Task 3. Candidates must hand their notes in to the D tor prior to the supervised session, who should review the notes for authenticity and to ensure it is not a direct copy from a textbook or the candidate's entire course folder the candidate's notes should be handed back to them at the start of the supervised section for the task.

Candidates are not permitted any additional notes whilst complexing this task. This includes a hot permitted internet classroom notes, printed resources and text books. They are access.

## Task 2:

Candidates must have access to a suitable range of re burces to carry out the following tasks:

- handle and restrain the animals safe
- maintain and clean their accommod
- check the accommodation for • atety and security
- provide food and water for them •
- monitor food and water •
- health check.

The candidates should have access to their plan from Task 1 and should be led by it to complete the assessment. Tutors should not prompt the candidates to carry out the task. fust check that the husbandry plans are suitable and do not negatively However, tutor, funct check that the husbandry plans are suitable and do not negatively affect the water of the animal. If tutors find that a plan is not suitable, they must provide the candi with an alternative suitable plan. Where this occurs, this should be tÐ on the CRF form. docume

ates are **not** permitted any additional notes whilst completing this task. This includes sroom notes, printed resources and text books. They are also not permitted internet ccess.

Candidates should provide a verbal commentary as they carry out the task to aid the assessment; however, tutors should not prompt this commentary with leading questions.

## Task 4 and 5:

Tutors must ensure that the same animal is allocated for Tasks 4 and 5. If a large animal is use for Tasks 1, 2 and 3, then a small animal should be used for Tasks 4, 5 and 6 or vice versa.

#### Task 4:

Candidates should complete a full health check required for the animal according to the centre's usual health check procedures.

Candidates must be given the health check record sheet in Appendix 1 for them to record their results from the health check.

Candidates are **not** permitted any notes whilst completing this test.

classroom notes, printed resources and text books. They are also not permitte access.

#### Task 5:

Candidates are required to select an observation method to use for this k. It is not acceptable to observe animals at a time when they would normal

Recorded observations of animals carried out by the centre of e used where is it not practical for all candidates to observe one animal at the same time. Video recordings should be made without any verbal commentary to ensure the candidates are not given an unfair advantage.

Candidates are not permitted any notes whilst completing this task. This includes classroom notes, printed resources and text books. These also not permitted internet access.

#### Task 6:

Candidates are allowed access to their health check results and their findings from their observation. Candidates are non-sermitted any additional resources during the supervised assessment session, including classroom notes, printed resources and text books. They are also not permitted internet ctess.

PASTASIGNMENT

# Centre guidance

Guidance provided in this document supports the administration of this assignment. The following documents available on the City & Guilds website provide essential generic guidance for centres delivering Technical qualifications and **must** be referred to alongside this guidance:

- Technical qualifications marking
- **Technical qualifications moderation** (updated annually) •
- Technical qualifications teaching, learning and assessment •

SSMENT This synoptic assessment is designed to require the candidate to make use of their knowledge, understanding and skills that they have built up over the course of their carning to tackle problems/tasks/challenges.

This approach to assessment emphasises to candidates the importance and a icability of the full range of their learning to practice in their industry area, and supports them in learning to take responsibility for transferring their knowledge, understanding and skills to the practical situation, fostering independence, autonomy and confiden

Candidates are provided with an assignment brief. They then have draw on their knowledge and skills and independently select the correct processes, skills, materials, and approaches to take to provide the evidence specified by the prief.

During the learning programme, it is expected that tuto swill have taken the opportunity to set shorter, formative tasks that allow candidates to be supported to independently use the learning they have so far covered, drawing this together in a similar way, so they are familiar with the formation and the set of the support of the sup with the format, conditions and expectations of the synoptic assessment.

Candidates should be made aware during looping what the Assessment Objectives are and how they are implemented in marking the ssignment, so they will understand the level of performance that will achieve them high marks.

Candidates should not be entered for the assessment until the end of the course of learning for the qualification so they are position to complete the assignment successfully.

## Health and safety

Candidates should not be entered for assessment without being clear of the importance of working safely, and oractice of doing so. The tutor must immediately stop an assessment if a candidate work, cosafely. At the discretion of the tutor, depending on the severity of the incident, the condidate may be given a warning. If they continue to work unsafely however, Nent must be ended and they must retake the assessment at a later date. their asse

#### Color lance with timings

timings provided are estimates to support centre planning. They refer to assessment time, not any additional setting up needed to create an appropriate assessment environment.

It is the centre's responsibility to plan sufficient assessment sessions, under the appropriate conditions, within the assignment window, to allow candidates reasonable time to complete the assessment tasks.

Where candidates are required to plan their work they should have their plans confirmed for appropriateness in relation to the time allocated for each task.

Candidates should be allowed sufficient time to fully demonstrate the range of their skills, however this also needs to be reasonable and practicable. Candidates should be allowed to overrun their planned timings or professional service times (where they exist) in order for evidence of a range of their skills to be captured. If however, the time required exceeds reasonably set assessment periods, or the tolerance suggested for professional service times, the centre may stop the assessment and base the marking on the evidence up to that point, including the tutor's notes of how far over time the task has taken.

#### Observation evidence

Where the tutor is required to carry out observation of performance, detailed, descriptive notes must be recorded on the practical observation (PO) form provided. The centre has the flexibility to adapt the form, to suit local requirements (eg to use tablet, hand-written formats, or to ease local administration) as long as this does not change or restrict the type of evidence collected.

The number of candidates a tutor will be able to observe at one time will vary depending on:

- the complexity of evidence collection for the task
- local conditions eg layout of the assessment environment,
- amount of additional support available (eg to capture image/ viceo evidence), staggered starts etc,
- whether there are any peak times where there is a lot optimized additional support or any that are quieter.

It is advisable to trial the planned arrangements where possible during formative assessment, reviewing the quality of evidence captured and manageability. It is expected that for straight forward observations, (and unless othewise specified) no more than eight candidates will be observed by a single tutor at one time, and the number will usually be fewer than this maximum. The key factor to consider is the logistics of collecting sufficient evidence.

As far as possible, candidates should reache distracted, or their performance affected by the process of observation and evidence exection.

Observation notes form part of the candidate's evidence and must describe **how well** the activity has been carried out, introv than stating the steps/ actions the candidate has taken. The notes must be very descriptive and focus on the **quality** of the performance in such a way that comparisons between performances can be made. They must provide sufficient, appropriate evidence that can be used by the marker (and moderator) to mark the performance using the marking grid.

Identifying what is about the performances that is **different** between candidates can clarify the quarters that are important to record. Each candidate is likely to carry out the same steps, so a checklist of this information would not help differentiate between them. However, qualitative comments on **how well** they do it, and quantitative records of accuracy and tolerances would.

To tutor should refer to the marking grid to ensure appropriate aspects of performance are recorded. These notes will be used for marking and moderation purposes and so must be **detailed**, accurate and differentiating.

Tutors should ensure that any required additional supporting evidence including eg photographs or video can be easily matched to the correct candidate, are clear, well-lit and showing the **areas of particular interest** in **sufficient detail** and **clarity** for assessment (ie taken at appropriate points in production, showing accuracy of measurements where appropriate).

If candidates are required to work as a team, each candidate's contribution must be noted separately. The tutor may intervene if any individual candidate's contribution is unclear or to ensure fair access (see below).

The Technical qualifications quides on marking and moderation are essential quidance documents and are available on the City & Guilds website. These provide further information on preparing for assessment, evidence gathering, standardisation, marking and SSMEN moderation, and must be referred to when planning and carrying out assessment.

#### Minimum evidence requirements for marking and moderation

The sections in the assignment:

- What you must produce for marking, and
- Additional evidence of your performance that must be captured for marking •

list the minimum requirements of evidence to be submitted for marking and the **D**eration sample.

Evidence produced during assessment above and beyond this may be submitted d, as long as it provides useful information for marking and moderation and has been oduced under appropriate conditions.

While technological methods which support the capturing or creating of evidence can be helpful, eg pinboard style websites for creating mood boards, the final evidence must be converted to a suitable format for marking and moderation which cannot be lost/ deleted or amended after the end of the assessment period (eg screen prints, pdf files). Considerations around tracking authenticity and potential loss of material lossed on such platforms during around tracking authenticity and potential loss of material assessment is the centre's responsibility.

Where candidates have carried out some work a group, the contribution of each candidate must be clear. It is not appropriate to submit identical information for each candidate without some way for the marker and moderator to mark the candidates individually.

Note: Combining candidates' individual pieces of evidence into single files or zip files may make evidence management during internal marking more efficient and will greatly simplify the uploading of the moderation ample.

Where the minimum requirements have **not been submitted** for the moderation sample by the final moderation deadline, or the **quality of evidence is insufficient** to make a judgement, the moderation, and therefore any subsequent adjustment, will be based on the evidence that has been submitted. Where this is insufficient to provide a mark on moderation, a work of zero may be given. PASTASSIGN

0172-030 Synoptic Assignment Pack 2018-2019

## Preparation of candidates

Candidates should be aware of which aspects of their performance (across the AOs) will give them good marks in assessment. This is best carried out through routinely pointing out good or poor performance during the learning period, and through formative assessment.

During the learning programme, direct tutor instruction in how to tackle practical tasks through modelling, support, guidance and feedback are critical. However gradual removal of this support is necessary in preparation for summative assessment. This, supported approach is **not** valid for summative assessment.

The purpose of summative assessment is to confirm the standard the candidate has reached as a result of participating in the learning process. Candidates should be encouraged to the best they can and be made aware of the difference between these summative assessments and any formative assessments they have been subject to. Candidates have access to the full marking grids, as these may be misinterpreted as pass, met distinction descriptors. Refer to the Technical qualifications - teaching, learning and assessment centre quidance document, available on the City & Guilds websites further information on preparing candidates for Technical qualification assessme

#### Guidance on assessment conditions

The assessment conditions that are in place for this synoptic assignt ensure the rigour of the assessment process nent are to:

- provide fairness for candidates •
- give confidence in the outcome. •

They can be thought of as the rules that ensure the Il candidates who take an assessment are being treated fairly, equally and in a manner that ensures their result reflects their true ability.

The conditions outlined below relate on is summative synoptic assignment. These do not affect any formative assessment work that takes place, although it is advised that candidates are prepared for the conditions will need to work under during summative assessment.

The evidence for the tasks that make up this synoptic assignment must be completed under the specified conditions. This is to ensure authenticity and prevent malpractice as well as to assess and record candidate performance for assessment in the practical tasks. Any aspect that may be undertaken in unsupervised conditions is specified. It is the centre's responsibility to ensure that local administration and oversight gives the tutor sufficient confidence to be able to confirm the authenticity of the candidate's work.

## Security and authentication of candidate work

Cander e evidence must be kept secure to prevent unsupervised access by the candidate thers. Where evidence is produced over a number of sessions, the tutor must ensure learners and others cannot access the evidence without supervision. This might include storing written work or artefacts in locked cupboards and collecting memory sticks of evidence produced electronically at the end of each session.

Candidates are required to sign declarations of authenticity, as is the tutor. The relevant form is included in this assignment pack and must be signed after the production of all evidence.

Where the candidate or tutor is unable to, or does not confirm authenticity through signing the declaration form, the work will not be accepted at moderation and a mark of zero will be given. If any question of authenticity arises eg at moderation, the centre may be contacted for justification of authentication.

## Accessibility and fairness

Where a candidate has special requirements, tutors should refer to the Access arrangements and reasonable adjustments section of the City & Guilds website.

Tutors can support access where necessary by providing clarification to any candidate on the requirements or timings of any aspect of this synoptic assignment. Tutors should **not** provide more guidance than the candidate needs as this may impact on the candidate's

All candidates must be provided with an environment, time frame and resources that allows them reasonable access to the full range of marks available. Where candidates have worked in groups to complete one or more tasks for this synchronic assessment, the tutor must ensure that no candidate is disadvantaged as a result of the full range of the full ran performance of any other team member. If a team member is distracting or pre another team member from fully demonstrating their skills or knowledge, th intervene.

## Guidance and feedback

To support centre file management, tutors may specify a suitable the ormat and referencing format for evidence (unless otherwise specified eg if file naming) an assessment point for the assignment). Guidance must only support access to the seignment and must not provide feedback for improvement. The level and frequency of clarification & guidance must be

- recorded fully on the candidate record form ( •
- taken into account along with the cand date 's final evidence during marking •
- made available for moderation.

Tutors must not provide feedback on the uality of the performance or how the quality of evidence can be improved. This would be classed as malpractice.

Tutors **should** however provide general reminders to candidates throughout the assessment period to check their work thoroughly before submitting it, and to be sure that they are happy with their final evider as it may not be worked on further after submission.

Candidates can rework an evidence that has been produced for this synoptic assignment during the time allowed. However, this must be as a result of their own review and identification of versions and not as a result of tutor feedback. Once the evidence has been submitted to assessment, no further amendments to evidence can be made.

Tutors showed heck and be aware of the candidates' plans and designs to ensure management of time and resources is appropriate, and so any allowed intervention can take n appropriate time. placeCat

B should ensure that candidates' plans for completion of the tasks distribute the time available appropriately and may guide candidates on where they should be up to at any point in a general way. Any excessive time taken for any task should be recorded and should be taken into account during marking if appropriate.

It is up to the marker to decide if the guidance the candidate has required suggests they are lacking in any AO, the severity of the issue, and how to award marks on the basis of this full range of evidence. The marker must record where and how guidance has had an impact on the marks given, so this is available should queries arise at moderation or appeal.

What is, and is not, an appropriate level of guidance

- A tutor should intervene with caution if a candidate has taken a course of action that will result in them not being able to submit the full range of evidence for assessment. However, this should **only** take place once the tutor has prompted the candidate to check that they have covered all the requirements. Where the tutor has to be explicit as to what the issue is, this is likely to demonstrate a lack of understanding on the part of the candidate rather than a simple error, and full details should be recorded on the CRF.
- minimum support the candidate actually needs should be given, since the more tuto guidance provided, the less of the candidate's own performance is being demonstrated and therefore the larger the impact are the The tutor **should not** provide guidance if the candidate is thought to be able to •
- A tutor must not provide guidance that the candidate's work is not at the re standard or how to improve their work. In this way, candidates are given to identify and correct any errors on their own, providing valid eviden knowledge and skills that will be credited during marking.
- The tutor **must not** produce any templates, pro-formas, work loss unless instructed to in the assignment guidance. Where instructed to do so, these materials must be produced as specified and contain no additional guidance. Templates provided as part of the assignment should be used as proded, and not adapted.

All specific prompts and details of the nature of any further guidance must be recorded on the relevant form and reviewed during marking and me ation

## Guidance on marking

Please refer to the *Technical qualifications* **Chartering**, and - **moderation** centre guidance documents for further information on gathering evidence suitable for marking and moderation, and on using the marking dand forms.

- The candidate record form (CRE), used to record: Details of any guidance of the level of prompting the candidate has received during the assessment period
  - Rough notes bringing together relevant evidence from across tasks during marking.
  - Summary justifications when holistically coming to an overall judgement of the mark.

The practical of vation form (PO) is used to record:

ve information and evidence of candidate performance during an vation. Although descriptions of the quality of performance should support cisions against the AOs, the notes should follow the flow of the observation, rather than attempting to assign evidence against the AOs at this point.

# Marking grid

%	Assessment Objective	Band 1 descriptor Poor to limited	Band 2 descriptor Fair to good	Band 3 descriptor Strong to excellent
20	<ul> <li>AO1 Recall of knowledge relating to the qualification LOs</li> <li>Does the candidate seem to have the full breadth and depth of taught</li> </ul>	(1-4 marks) Recall shows some weaknesses in breadth and/or accuracy. Hesitant, gaps, inaccuracy.	(5-8 marks) Recall is generally accurate and shows reasonable breadth. Inaccuracy and misunderstandings are infrequent and usually minor. Sound, minimal gaps.	(9-12 marks) Consistently strong evidence of accurate and confident recall from the breadth of knowledge. Accurate, confident, complete, fluent, slick.
	<ul><li>knowledge across the qualification to hand?</li><li>How accurate it their</li></ul>	Examples of types of knowledge expected: Relevant legislation, signs of health, diseases and disorders, animal accommodation, risk assessments, husbandry and breeding.		
	<ul> <li>knowledge? Are there any gaps or misunderstandings evident?</li> <li>How confident and secure does their knowledge seem?</li> </ul>	Bottom of band: Shows a limited range of knowledge from across the qualification with some inaccuracies and omissions of some key areas.	Bottom of band: Shows a generally accurate range of knowledge from across the qualification. May contain some minor inaccuracies, but these are infrequent.	Bottom of band: Shows a detailed and accurate range of knowledge across the qualification and demonstrates degree of confidence in key areas.
	2-030 Synop	Top of band: Shows a range of knowledge from across the qualification with some inaccuracies in some key areas.	Top of band: Shows an accurate range of knowledge from across the qualification which is detailed in key areas.	Top of band: Shows a comprehensive, accurate and confident recall of knowledge from across the qualification.





welfare, animal behaviour and con	ected: Animal pathogens and preven munication methods, animal healt evolution, breeding strategies, animal Bottom of the band: Shows understanding from across the qualification and in key areas makes logical connections between theory and practice. Explanations of concepts, theories and processes are mostly coherent and well explained, but may lack depth in some areas. Top of the band:	h, nutrition and feeding mal welfare organisations and Bottom of the band: Shows understanding from across the qualification and makes casual connections between theory and practice. Explanations of concepts, theories and processes are detailed and very coherent. Top of the band: Shows comprehensive
theory and practice. <b>Top of the band:</b> Shows an understanding from across the qualification. Gives simple explanations of key concepts, theories and processes. Some misunderstandings, however in key areas starting to make limited connections between theory and practice.	Top of the band: Shows understanding from across the qualification makes logical connections between theory and practice. Explanations of concepts, theories and processes are coherent and well explained.	understanding from across the qualification and makes casual connections between theory and practice. Explanations of concepts, theories and processes are detailed, very coherent and clearly justified.

0172-030 Synop

				I AN
25	<ul> <li>AO3 Application of practical/ technical skills</li> <li>How practiced/fluid does hand eye coordination and dexterity seem?</li> <li>How confidently does the candidate use the breadth of practical skills open to them?</li> <li>How accurately/ successfully has the candidate been able to use skills/achieve practical outcomes?</li> </ul>	(1-5 marks) Some evidence of familiarity with practical skills. Some awkwardness in implementation, may show frustration out of inability rather than lack of care. Unable to adapt, frustrated, flaws, out of tolerance, imperfect, clumsy.	(6-10 marks) Generally successful application of skills, although areas of complexity may present a challenge. Skills are not yet second nature. Somewhat successful, some inconsistencies, fairly adept/ capable.	(11-15 marks) Consistently high levels of skill and/or dexterity, showing ability to successfully make adjustments to practice; able to deal successfully with complexity. Dextrous, fluid, comes naturally, skilled, practiced.
	-030 Synop	SWMENT 20191-DO	A	
0172	-030 Synop <b>re A</b> ssignment Pac	k 2018-2019		23



Examples of skills expected: Calculating animal feed rations, animal handling and restraint
techniques, accommodation maintenance, routine health checks, observing animal behaviour and
husbandry skills.

## Bottom of band:

Shows poor attention to detail. There is a lack of effective engagement with the tasks and work produced to a poor to limited standard. Tasks not completed within agreed timeframes or are rushed. Limited health, safety and hygiene compliance. Quality of skills is limited and may be carried out with some awkwardness. Poor care of equipment. Minimal consideration for animal needs.

## Top of band:

Shows fair attention to detail with limited engagement with the tasks. Work produced to an adequate standard. Tasks may not be completed within agreed timeframes or may be rushed. Some health, safety and hygiene compliance. Quality of skills sporadically applied. Minimal care of equipment. Minimal consideration for animal needs.

### Bottom of band:

Top of band:

Shows fair attention to detail. Effective level of engagement with the tasks. Work produced to reasonable standard. Completes tasks within agreed timescales. Compliance with health, safety and hygiene requirements. Quality of skills is adequate. Adequate care of equipment and consideration for animal needs.

Shows attention to detail and

engagement. Completes tasks

Compliance with health, safety

Confident application of skills

and work produced to a good

standard. Appropriate care of

consideration for animal needs.

Demonstrates awareness of

equipment. Consistent

industry standards.

within agreed timescales.

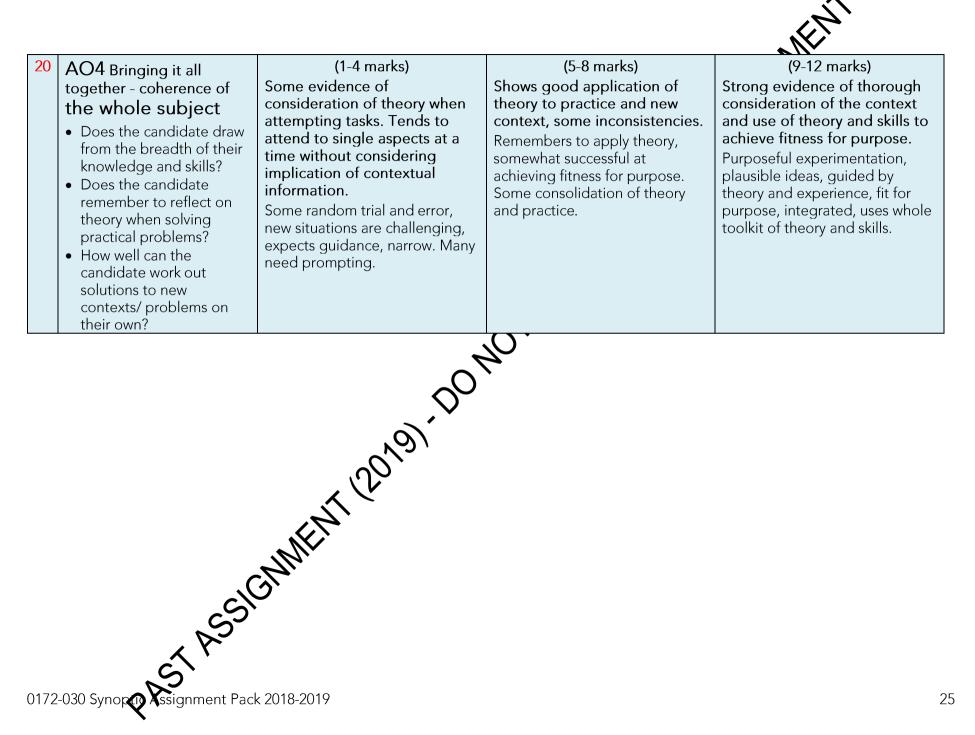
and hygiene requirements.

# Bottom of band:

Shows consistent attention to detail and engagement and often uses own initiative in tasks. Completes tasks within agreed timescales. Competent application of health, safety and hygiene requirements. Demonstrates skills to industry standards. Appropriate care of equipment. Consistent consideration for animal needs.

## Top of band:

Shows consistently high level of skills to industry standard, and completes tasks competently and confidently within agreed timescales. Always uses own initiative in tasks. Work produced to a high standard. Excellent attention to detail including health, safety and hygiene considerations consistently applied. Consideration for animal needs paramount throughout and appropriate care of equipment. Adapts and make adjustments to practice.





	<i>ther:</i> Bringing together all knowledged	ge and research, evaluation of
management plans, links to anima		
management plans, links to animal         Bottom of band         There is some evidence of the candidate using their knowledge, understanding and skills to make straightforward links between limited topics across the qualification. Little evidence of them using their knowledge and understanding to inform practical activities.         Top of band:         The candidate shows evidence of using their knowledge, understanding and skills to make key links between limited topics. Limited evidence of them using their knowledge, understanding and skills to make key links between limited topics. Limited evidence of them using their knowledge and understanding to inform practical activities.	Bottom of bandThe candidate consistentlybrings together theirknowledge, understanding andskills with basic analysis,problem solving, and reflectionon animal management.Candidate makes key linksbetween a range of topicsacross the qualification and usesthese links to inform practicalactivities.Top of band:The candidate consistentlybrings together theirknowledge, understanding andskills with sound analysis,problem solving and clearreflection on animalmanagement. Candidate makeskey links between a wide rangeof topics across the qualificationand uses these links to informpractical activities.	Bottom of band The candidate coherently brings together knowledge, understanding and skills to solve problems across the qualification, including good reflection and evaluation on animal management. Candidate uses theory and skills effectively to achieve tasks and understands the context in which the tasks are undertaken. Candidates can solve problems independently. Top of band: The candidate demonstrates a holistic understanding across tasks. Uses a wide range of sources and shows in-depth knowledge, understanding and skills to propose industry appropriate solutions to problems faced. Candidate reflects and evaluates on both animal management and own practice to identify areas for improvement.

κ.	
$\langle \rangle$	
12	

<ul> <li>AO5 Attending to detail/ perfecting</li> <li>Does the candidate routinely check on quality, finish etc and attend to imperfections/ omissions?</li> <li>How much is accuracy a result of persistent care and attention (eg measure twice cut once)?</li> <li>Would you describe the candidate as a perfectionist and wholly engaged in the subject?</li> </ul>	(1-2 marks) Easily distracted or lack of checking. Insufficiently concerned by poor result; little attempt to improve. Gives up too early; focus may be on completion rather than quality of outcome. Careless, imprecise, flawed, uncaring, unfocussed, unobservant, unmotivated.	(3-4 marks) Aims for satisfactory result but may not persist beyond this. Uses feedback methods but perhaps not fully or consistently. Variable/intermittent attention, reasonably conscientious, some imperfections, unremarkable.	(5-6 marks) Alert, focussed on task. Attentive and persistently pursuing excellence. Using feedback to identify problems for correction. Noticing, checking, persistent, perfecting, refining, accurate, focus on quality, precision, refinement, faultless, meticulous.
	Examples of attending to detail: between husbandry, welfare need There is limited attention to detail. Evidence provided shows inaccuracies or gaps in assessment tasks. Quality of work mostly meets industry standards.	Justification and suggestions of are s and behaviour. There is consistent attention to detail across all tasks. Evidence provided is accurate and related to specific tasks. Quality of work meets industry standards.	The candidate is highly focused on all tasks, showing great care and attention to detail. Candidate utilises feedback to improve own performance and to achieve excellence. Tasks are always completed to a high level industry standard and timescales.

0172-030 Synop Assignment Pack 2018-2019

# **Declaration of authenticity**





JK-

Assessment ID	Qualification number
	~
Candidate name	Candidate number
	CMF
Centre name	Centre number
	c St

## Candidate:

I confirm that all work submitted is my own, and that I have acknowledged all sources I have used.

Candidate signature	Date

## Tutor:

I confirm that all work was conducted under conditions designed to assure the authenticity of the candidate's work, and am satisfied that, to the best of my knowledge, the work produced is solely that of the candidate.

Tutor signature	Date	
Additional Support		
Has the candidate received any additional support in the produ	iction of this work?	
No Yes (Bease tick appropriate)		
If yes, give gails below (and on a separate sheet if necessary	/).	
STA		

Note: Where the candidate and/or tutor is unable to, or does not confirm authenticity through signing this declaration form, the work will not be accepted at moderation and a mark of zero will be given. If any question of authenticity arises, the tutor may be contacted for justification of authentication.

# **Candidate Record Form**



**Technical qualifications** 

## Level 3 Advanced Technicals in Animal Management (0172-30/31/32/33) Level 3 Animal Management - Synoptic assignment (0172-030)

Candidate name	Candidate number
	CME
Centre name	Centre number
	cSt.
	IEAS

*Marker Notes* – Please always refer to the relevant marking grid for guidance on allocating marks and make notes that describe the quality of the evidence and justification of marks. Expand bases as required.

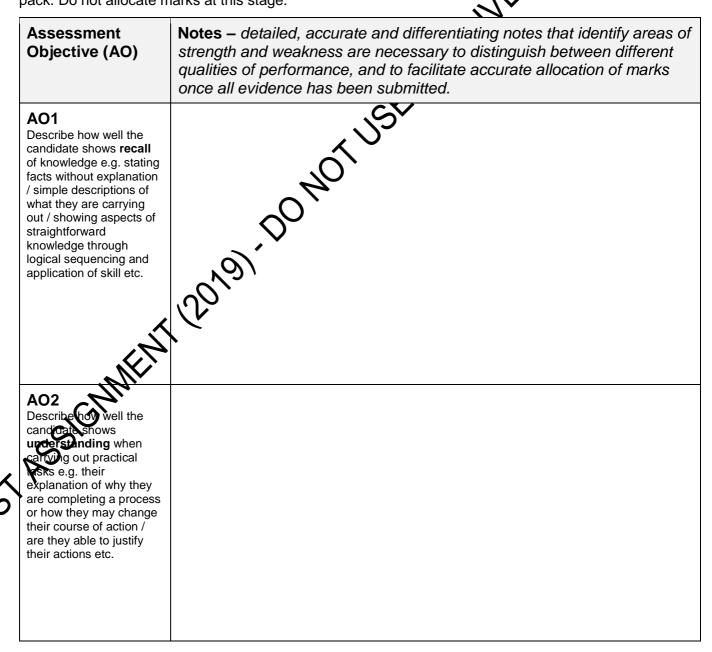
AO1 – Recall - Breadth, depth, accuracy														
20%	1	2	3	4	5	6			8	9	10	11		12
AO1 Mark		& justifi	219) 19)		<sup>N</sup>	J. J.								
		$\Delta$												
AO2 – Understar	nding	Socurity	of conce	epts, cau	sal link	s 		•	40	44	40	40		45
25%		2 3	4	5	6	7	8	9	10	11	12	13	14	15
AO2 – Understar 25% AO2 Mark S		a justin	Callon											

250/	al skill - De	0					40	44	10	12	1.4	
25% AO3 Mark	1 2 Notes a	2   3 & justificat	<b>4 5</b>	6	1	89	10	11	12	13	14	
		a jaoimoai										
											1	<u> </u>
											1	7
											$\sim$	•
										$\sim$	71.	
										3	) *	
										Ś		
AO4 - Bringin	a it togoth		knowloda	o to opply	<u>, akilla in</u>	now cont	ovt		$\overline{\boldsymbol{S}}$			
AO4 – Bringin 20%		2 3			1 SKIIIS III 6			9		1	1	12
AO4 Mark	-	& justificat						Ϊ.Υ			•	12
		a jaouroa.						$\langle \mathbf{V} \rangle$				
								7.				
							$\sim$	•				
							~					
							)`					
						<u>, Х</u>						
						<b>)</b> *						
						/						
					$\langle \mathcal{N} \rangle$							
				ć	$\langle \mathcal{N} \rangle$							
				_\C	<u>_</u>							
				40	skills in 6							
AO5 - Attendir	ng to detai	l / perfect	ting - Per									
<b>AO5 - Attendir</b> 10%	ng to detai	I / perfect	ting - Rep	eated ch		erfecting,		, enga		6	_	
AO5 - Attendir 10% AO5 Mark	ng to detai	I / perfect 2 & justificat	ting - Rep							6		
<b>AO5 - Attendir</b> 10% AO5 Mark	ng to detai	I / perfect 2 & justificat	ting - Rep	eated ch		erfecting,		, enga		6		
<b>AO5 - Attendir</b> 10% AO5 Mark	ng to detai 1 Notes d	I / perfect		eated ch		erfecting,		, enga		6		
<b>AO5 - Attendir</b> 10% AO5 Mark	ng to detai 1 Notes a	il / perfect 2 & justificat	ting - Rep	eated ch		erfecting,		, enga		6		
AO5 - Attendir 10% AO5 Mark	ng to detai	I / perfect	ting - Rep	eated ch		erfecting,		, enga		6		
<b>AO5 - Attendir</b> 10% AO5 Mark	ng to detai 1 Notes a	I / perfect	ting - Rep	eated ch		erfecting,		, enga		6		
AO5 - Attendir 10% AO5 Mark	ng to detai	l / perfect 2 & justificat	ting - Rep	eated ch		erfecting,		, enga		6		
AO5 - Attendir 10% AO5 Mark	ng to detai	I / perfect	ting - Rep	eated ch		erfecting,		, enga		6		
AO5 - Attendir 10% AO5 Mark	ng to detai	I / perfect	ting - Rep	eated ch		erfecting,		, enga		6		
AO5 - Attendir 10% AO5 Mark	ng to detai	l / perfect 2 & justificat	ting - Rep	eated ch		erfecting,		, enga		6		
AO5 - Attendir 10% AO5 Mark	ng to detai	I / perfect	ting - Rep	eated ch		erfecting,		, enga		6		
AO5 - Attendir 10% AO5 Mark	ng to detai 1 Notes a	I / perfect	ting - Rep	eated ch		erfecting,		, enga		6		
AO5 - Attendir 10% AO5 Mark	ng to detai	I / perfect	ting - Rep	eated ch		erfecting,		, enga		6		
AO5 - Attendir 10% AO5 Mark	ng to detai	I / perfect	ting - Rep	eated ch		erfecting,		, enga		6		
AO5 - Attendir 10% AO5 Mark	ng to detai	I / perfect	ting - Rep	eated ch		erfecting,		, enga		6		
AO5 - Attendir 10% AO5 Mark	ng to detai 1 Notes a	I / perfect 2 & justificat	ting - Rep	eated ch		erfecting,		, enga		6 Tota		
10% AO5 Mark	ng to detai 1 Notes a interval Notes a re	il / perfect 2 & justificat	ting - Rep	eated ch	ecking, p	erfecting,		, enga				



# **Technical qualifications - Practical Observation Form**


Assessment ID	Qualification number
	~
Candidate name	Candidate number
	CME
Centre name	Centre number
	c St
Complete the table below referring to the relevant marking grid found pack. Do not allocate marks at this stage.	I in the assessment



Assessment Objective (AO)	<b>Notes</b> – detailed, accurate and different strength and weakness are necessary to qualities of performance, and to facilitate once all evidence has been submitted.	o distinguish between different
<b>AO3</b> Describe how well the candidate demonstrated their <b>practical skills</b> . e.g. how practiced/fluid is hand eye coordination and dexterity / how confident are they / how accurate or 'polished' is the outcome / safe working etc.		IF ASSESSMENT
AO4 Describe how well the candidate brings it all together – e.g. how coherent are their actions / how well do they draw from the breadth of their knowledge and skills / reflection on theory when solving practical problems / How well can they work out solutions to new contexts/ problems on their own / time management etc.	DONOTUSEFOR	the second second
AO5 Describe how well the candidate attended to detail e.g. professionalism / perfecting / accuracy / checking / taking care methodical working etc.	2019)	
Tutor signature		Date

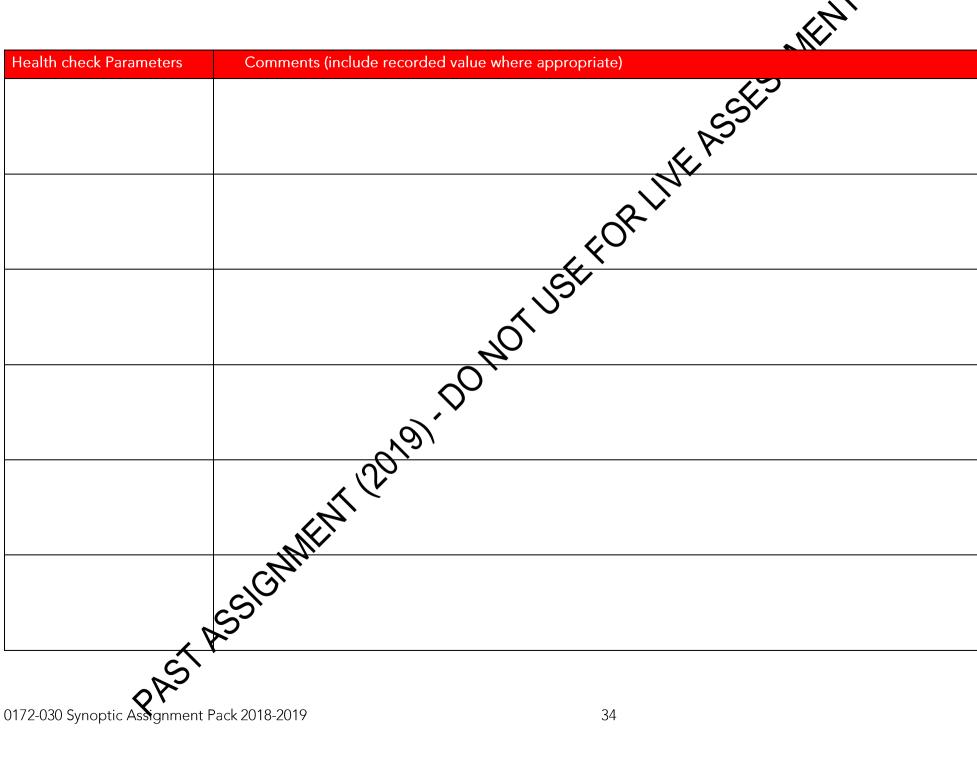
## Appendix 1 - Health check sheet

**Candidate Name** 



0172-030 Synoptic Assignment Pack 2018-2019

City<sup>8</sup>



0172-030 Synoptic Assignment Pack 2018-2019