

4292-20 – Level 2 Technical Award in Vehicle Technology

2019

Qualification Report

Contents

Introduction	3
Qualification Grade Distribution	4
Theory Exam	
Grade Boundaries	
Chief Examiner Commentary	
Synoptic Assignment	. 12
Grade Boundaries	
Principal Moderator Commentary	. 13

Introduction

This document has been prepared by the Chief Examiner and Principal Moderator; it is designed to be used as a feedback tool for centres in order to enhance teaching and preparation for assessment. It is advised that this document is referred to when planning delivery and when preparing candidates for City & Guilds Technical assessments.


This report provides general commentary on candidate performance in both the synoptic assignment and theory exam. It highlights common themes in relation to the technical aspects explored within the assessment, giving areas of strengths and weakness demonstrated by the cohort of candidates who sat assessments in the 2019 academic year. It will explain aspects which caused difficulty and potentially why the difficulties arose.

The document provides commentary on the following assessments:

- 4292-020/520 Level 2 Technical Award in Vehicle Technology Theory exam
 - o March 2018 (Spring)
 - o June 2018 (Summer)
- 4292-021 Level 2 Technical Award in Vehicle Technology Synoptic Assignment

Qualification Grade Distribution

The approximate grade distribution for this qualification is shown below:



Please note City & Guilds will only report qualification grades for candidates who have achieved all of the required assessment components, including Employer Involvement, optional units and any other centre assessed components as indicated within the Qualification Handbook. The grade distribution shown above could include performance from previous years.

Theory Exam

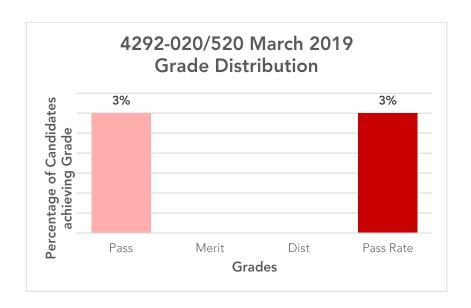
Grade Boundaries

Assessment: 4292-020/520 Series: March 2019 (Spring)

Below identifies the final grade boundaries for this assessment, as agreed by the awarding panel:

Total marks available	60
Pass mark	24
Merit mark	33
Distinction mark	42

The graph below shows the approximate distributions of grades and pass rate for this assessment:

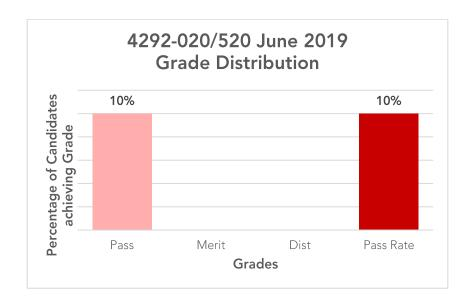


Assessment: 4292-020/520 Series: June 2019 (Summer)

Below identifies the final grade boundaries for this assessment, as agreed by the awarding panel:

Total marks available	60
Pass mark	24
Merit mark	33
Distinction mark	42

The graph below shows the approximate distributions of grades and pass rate for this assessment:



Chief Examiner Commentary

4292-022/522 - Level 2 Technical Certificate in Automotive - Theory exam

Series 1 - March 2019

The general standard of work presented in this exam series was below expectations. The majority of candidates failed to achieve the recommended pass mark of 40% due to their limited understanding of the knowledge requirements.

Candidates attempted to answer the vast majority of questions, however they were unable to demonstrate the level of knowledge required to answer the questions. Although candidates are picking up a few key words, they are not reading the questions, or understanding the command verbs. There were no consistencies in the answers provided across the cohort.

The candidates' depth of knowledge in relation to the questions was extremely limited.

Most candidates submitted a good volume of writing for the extended response question, however they did not focus on their answer to the stem. Candidates discussed topics that were not asked for in the question, and frequently went off on irrelevant tangents. Some interesting opinions arose from the candidates responses, however, these were often not technically correct. Most candidates were only able to briefly explain parts of the question, and were not able to provide a full rationale.

March 2019 Series - Item Analysis

220 1.1 Math	ematical automotive applications			
Q1a	The majority of candidates failed to recognise what the question was asking the verb 'calculate' in the stem was missed, therefore candidates 'stated'			
	speed is measured' instead of answering the question.			
220 1.2 Princ	iples of friction			
Q1b i & ii	There were 2 marks available for each part of this question, however most			
	candidates only scored 1 mark for each of the questions bi) and bii) as they did			
	not fully answer the questions.			
220 1.3 Mate	l rials used in vehicles			
Q2	Almost all candidates were unable to describe how the different types of glass			
	found in a vehicle is constructed, and why they are constructed in this way.			
	Most candidates referred to weight or provided other random suggestions			
220 1.4 Fluid	s in vehicle systems			
Q3	Almost all candidates were unable to identify the result of brake fluid over heating correctly.			
220 2.1 Volta	ge, current and resistance			
Q4a i & ii,	The majority of the candidates demonstrated no knowledge of these electrical			
Q4b	questions.			
220 2.2 Vehic	cle electrical components			
Q5a i & ii	a - Most candidates were able to identify the type of headlamp and provided at			
	least one rationale for its use.			
Q5b	b - The majority of the candidates were unable to understand the reason for			
	using the type of starter motor in this question			
	er unit and transmission layouts			
Q6a	a - The majority of the candidates were unable to answer this question correctly.			
	b - Some candidates were able to achieve 1 mark out of the 2 marks available			
Q6b	for this question.			

221 1.2 Char	acteristics and uses of drive train layouts			
Q7a	a - Some candidates picked up 1 mark or more (max 2 marks for this question),			
	however most candidates did not present the correct answer.			
Q7b	b - The majority of candidates were not able to achieve 1 mark for this question.			
	c - A lack of understanding from the candidates was apparent in this question,			
Q7c	with the majority of candidates stating power as the answer.			
•	ating principles of power unit			
221 2.2 Uses	of power units			
Q8	All candidates were unable to explain the phases of a rotary type engine,			
	however most candidates could state the basic terms of the four-stroke cycle			
	thus gaining some marks.			
	cle chassis system layouts			
Q9a	Almost every candidate was unable to identify the two chassis components			
	shown in the Figure.			
	cle chassis system components			
Q9b	Almost all candidates were unable to state the purpose of a brake servo.			
	cle chassis system components			
Q9c	Almost all candidates were unable to state the purpose of a brake master			
	cylinder.			
	ify measuring tools			
	of precision measuring tools			
Q10a i.	ai - All candidates were unable to correctly identify this measuring equipment.			
	aii - A few candidates were able to answer this question successfully with the			
Q10a ii.	majority of candidates achieving 0 marks.			
	of precision measuring tools			
Q10b	b - The majority of the candidates did not read the question carefully therefore			
	did not achieve any marks.			
	sponse Question covering the following units:			
220 1.1 Math	ematical automotive applications			
220 1.3 Mate	rials used in vehicles			
221 1.1 Powe	er unit and transmission layouts			
221 2.1 Oper	221 2.1 Operating principles of power units			
221 2.2 Reasons for using power units				
Q11	This question provides candidates with the opportunity to express their			
	knowledge in an open manner using a hypothetical scenario.			
	(Please refer to the mark scheme for awardable material).			
	The candidates that attempted this question provided a brief description of their			
	choices, however were unable to compare and contrast different systems. The			
	candidates only provided a minimal rationale for their choices.			

Series 2 – June 2019

Overall the candidates' performance for this exam series was very poor. The majority of candidates scored low marks due to their limited understanding of the knowledge requirements.

In the majority of questions, candidates were unable respond to the correct command verb eg, to explain, describe or state the correct answers. Most candidates put a level of effort into answering the questions with a minority not answering any of the questions at all.

The candidates' depth of knowledge in relation to the questions was extremely limited.

For the extended response question, most candidates submitted a large volume of work, however, they did not focus on the question, and instead they discussed a limited range of topics. Some interesting opinions arose from candidates answers, however, these were often technically incorrect. Most candidates were only able to briefly explain, and not compare different types of braking systems, nor were they able to provide a full rational.

There is no discernible difference in the quality of answers provided from this series to the March 2019 series.

On the whole, candidates made a good effort to answer the majority of questions, which was evident from the volume of work submitted. However the knowledge demonstrated was extremely limited in almost all cases.

Candidates were unable to identify and use the verb in the questions; e.g. whether it be state or describe so lost marks as a result of this. It was apparent there were large gaps in areas of knowledge as some questions were not answered.

Questio n	Reference	Marks	Examiner comments	
220 1.1 Ma	thematical auto	motive appli	cations	
1a	Majority of candidates either did not answer this question at all. Candidates that did, got speed and torque the wrong way around.			
220 1.2 Pri	nciples of frictio	n		
1b	Most candidates were unable to explain the consequences of slipping clutch lining.			
220 1.3 Ma	terials used in v	vehicles		
2	Almost all car gained by sor		e unable to gain full marks however usually 1 to 2 marks was	
220 1.4 Flu	ids in vehicle s	ystems		
3	Almost all car	ndidates wer	e unable to identify the properties of brake fluid correctly.	
220 2.1 Vo	ltage, current a	nd resistance	е	
4a 4b	Majority of candidates had some knowledge of resistance within an electrical circuit Majority of candidates were unable to explain methods of testing with a multimeter.			
220 2.2 Ve	hicle electrical o	components		
5a	Majority of candidates were unable to identify type of lamps or the application for their use.			
5b	Most candida electrical com		minimum of 1 mark, thus being able to identify certain	
221 1.1 Po	wer unit and tra	nsmission la	ayouts	
6a 6b	Majority of candidates were unable to correctly explain reasons for using hybrid engines in a specific vehicle type. Candidates focused incorrectly on weight in their answers. Some candidates were able to achieve minimal marks on drive lane layout			
221 1.2 Ch			ve train layouts	
7a 7b	Few candidates were able to demonstrate an understanding of using a final drive belt on specific vehicle types. Some knowledge of heavy goods vehicle was apparent but limited marks were gained by most candidates.			
	erating principle es of power uni		unit	
8	Almost all car stroke engine		ld not explain the purposes of the engine components of a 4	
221 3.1 Ve	221 3.1 Vehicle chassis system layouts			
9a	All candidates were unable to identify the hand brake lever with none the compensator mechanism.			
221 3.2	Vehicle chassi	s system co	mponents	
9bi 9bii	pinion), the m	ajority of ans	ould not state the purpose of a steering gearbox (rack and swers related to transmission gearboxes. ould state at least one purpose of a suspension coil spring	
	221 4.1 Identify measuring tools 221 4.2 Use of precision measuring tools			

10ai 10aii	All candidates were unable to correctly identify the internal micrometer measuring equipment, however almost all correctly identified the rule. The majority of candidates were able to state the use of an internal micrometer.			
221 4.2 Use of precision measuring tools				
10b	The majority of candidates were unable to explain the correct procedure to accurately check tyre tread depth			
220 1.1 Mathematical automotive applications				
220 1.3 Ma	terials used in vehicles			
221 1.2 Cha	aracteristics and uses of drive train layouts			
221 3.1 Vel	nicle chassis system layouts			
221 3.2 Vel	nicle chassis system components			
	This is the Extended Response question where candidates have the opportunity to			
11	express their knowledge in an open manner comparing two different braking system			
	types. See the mark scheme for awardable material.			
	Not all candidates attempted to answer this question, however, those candidates that			
	did attempt the question, demonstrated a very limited range of knowledge gaining			
	minimal marks. Many were unable to correctly marry each braking system to the correct			
	vehicle type, and in many cases and gave little or no rational for their choices.			

Synoptic Assignment

Grade Boundaries

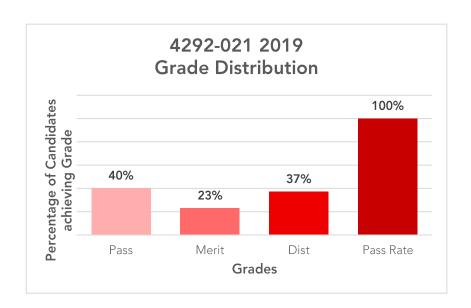
Below identifies the final grade boundaries for this assessment, as agreed by the awarding panel:

Assessment: 4292-021

Series: 2019

Total marks available	60
Pass mark	24
Merit mark	33
Distinction mark	42

The graph below shows the approximate distributions of grades and pass rate for this assessment:



Principal Moderator Commentary

This is the first cohort to sit the synoptic assignment for this qualification.

Overall candidates performed well. The majority of tasks were well written and presented, in particular, the risk assessment was of a good standard and the candidates performed very well in the fabrication task.

Throughout all tasks candidates were able to recall information well, and most required minimal prompting from tutors, thus demonstrating a good level of knowledge and understanding. Candidates were able to follow process, and interpret information well,

Images were well used and annotated to support the evidence submitted and demonstrate a clear understanding of the task being undertaken.

The CRF's were well detailed and candidates performed well and evidence was clear and concise. Tutors provided good feedback to support candidate's practical work. It was clear by the comments on the CRF, that markers considered awarding marks across the full range of Assessment Objectives in all tasks, and used a holistic marking approach when awarding final marks.

Centres are to ensure that Candidate Declaration of Authenticity forms are signed by the candidate; and that only one form per assignment is required, not a separate one for each task.

AO1 - Recall of knowledge relating to the qualification

Feedback from tutors/observers is clear and concise, it is easy to follow, and explained well how each individual gained marks.

AO2 - Understanding of concepts, theories and processes relating to the LOs

Candidates gained marks holistically throughout tasks. Tutors/observers seemed to understand the marking criteria well, proving a good rationale for each result.

AO3 – Application of practical/technical skills

The grading was holistic from across all the task of the assignment, the tutor/observers provided detailed explanations on the practical activity, and how each candidate gained marks.

AO4 –Bringing it all together – coherence of the whole subject

Candidates performed well in bringing together a range of technical skills, knowledge and understanding from across the qualification. Tutor / observers provided a clear rationale as to how marks were achieved.

AO5 – Attending to detail/perfecting

Good and clear awarding of marks, the comments show how the tutor / observer has achieved the result and there are concise comments on how the candidates achieved the marks awarded in bringing it all together.